

KARNATAKA RURAL

All analysis based on data from 27 out of 27 districts

Enrollment

9	SCHOOL ENROL	LMENT AND O	UT OF SCHOOL CHILD	DREN	
		Children in each different types		% Children out of school	
	Govt.	Pvt.	Other (Madarsa + EGS)	Not in school (Never enrolled + drop out)	Total
Age : 7-16 ALL	75.9	16.6	0.3	7.2	100
Age : 7-10 ALL	81.9	14.6	0.5	3.0	100
Age : 7-10 BOYS	81.5	15.8	0.3	2.4	100
Age : 7-10 GIRLS	82.4	13.4	0.6	3.6	100
Age : 11-14 ALL	76.2	16.5	0.3	7.1	100
Age : 11-14 BOYS	76.8	16.9	0.3	6.1	100
Age : 11-14 GIRLS	75.6	16.1	0.3	8.0	100
Age : 15-16 ALL	59.8	22.1	0.1	18.1	100
Age : 15-16 BOYS	59.1	21.9	0.0	19.0	100
Age : 15-16 GIRLS	60.4	22.2	0.1	17.4	100


Age and Class

			A	GE BY S	STANDA	RD FOR	с снос	OL CHIL	DREN				
Std.					% Ch	ildren in	each sta	andard b	y age				
otui	5	6	7	8	9	10	11	12	13	14	15	16	Total
I	6.9	63.2	26.3	2.6		1.1					100		
II	0.5	5.7	41.3	47.2	2.5	2.5 2.9						100	
III	0.	9	6.4	38.7	47.2	7 <mark>.2 4.4</mark> 2.3						100	
IV		1.5		8.8	32.3	51.8	3.3	3.3 2.3					100
v		1.	8		5.5	40.0	45.5	4.6 2.7					100
VI			1.9			7.5	31.2	54.1	3.8		1.5		100
VII			2	.2			6.7	35.7	43.0	43.0 9.6 2.9		9	100
VIII				2.2				9.9	35.1	47.2	4.7	1.0	100



Young Children

IN BALWADI / ANGANWADI OR IN SCHOOL										
% Children in pre-school or school										
	balwadi or ganwadi	I	n scho	ool	oing nere					
	In balv or anganv	Govt.	Pvt.	Other	Not going anywhere	Total				
Age : 3 ALL	76.0		0.0		24.0	100				
Age : 4 ALL	90.7		0.3		8.9	100				
Age : 5 ALL	76.8	9.6	5.7	0.9	7.0	100				
Age : 6 ALL	10.4	68.2	18.3	0.5	2.7	100				



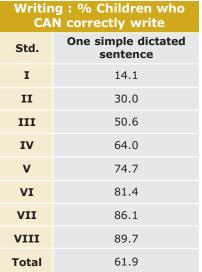
Learning Level


	Readin	ig : % C	hildrer	n who CA	N read		
Std.	Nothing	Letter	Word	Level 1 (Std 1) text	Level 2 (Std 2) text	Total	Ste
I	29.8	49.6	16.6	3.1	1.0	100	I
II	12.7	34.7	35.4	13.5	3.7	100	I
III	6.7	20.0	34.6	26.8	11.9	100	11
IV	4.7	13.6	26.1	36.0	19.7	100	I
v	3.4	7.6	16.6	41.5	30.9	100	V
VI	2.7	6.2	11.8	33.8	45.5	100	V
VII	2.2	4.0	8.1	30.8	54.9	100	VI
VIII	1.2	2.0	5.7	24.6	66.5	100	VI
Total	7.8	16.9	19.1	26.6	29.5	100	Tot

Arithmetic : % Children who CAN											
Std.	Nothing	Recognize numbers	Subtract	Divide	Total						
I	47.9	49.2	2.5	0.4	100						
II	24.1	64.3	10.7	1.0	100						
III	13.5	57.3	26.3	3.0	100						
IV	9.0	45.9	37.6	7.5	100						
V	6.6	31.4	44.1	17.9	100						
VI	4.5	25.0	41.4	29.2	100						
VII	3.5	20.1	38.8	37.6	100						
VIII	2.1	16.6	34.4	46.9	100						
Total	13.7	38.3	29.9	18.1	100						


Comprehension : % Readers (Level 2) who CAN

Std.	Answer at least one question	Answer both questions	Solve at least one word problem	Solve both word problems
III	88.4	78.8	65.3	26.5
IV	94.4	82.6	72.3	31.6
V	95.7	87.9	79.6	46.9
VI	97.5	90.8	85.5	53.8
VII	97.1	92.4	85.9	59.0
VIII	97.9	93.3	87.7	64.1
Total	96.5	90.1	83.2	53.5











Mothers

Mothers' Reading Level and Class

Age	% Mothers in each age category	Mothers who have studied upto :	% Readers among these mothers
		No schooling	0.6
Age : 17-25	15.5	Std I	24.7
Age : 26-30	31.0	Std II	38.3
Age : 31-35	26.4	Std III	54.4
Age : 36-45	23.0	Std IV	72.7
Age : 46-55	4.0	Std V and above	95.2
Age : 17-55	100	TOTAL	44.5

ರಾಜು ಒಂದು ದಿನ ಮುಂಜಾನೆ ಎದ್ದನು. ಅವನಿಗೆ ಹೊರಗಿನಿಂದ ಮಧುರವಾದ ಧ್ವನಿ ಕೇಳಿಸಿತು. ಕುಹೂ ಕುಹೂ.....ಎಂದು ಕೋಗಿಲೆಯು ಕೂಗುತ್ತಿತ್ತು. ಅದರ ಕೂಗು ರಾಜುವಿಗೆ ಬಹಳ ಇಂಪೆನಿಸಿತು. ಕೋಗಿಲೆಯು ಮನೆಯ ಮುಂದಿನ ಮಾವಿನ ಮರದಲ್ಲಿ ಕುಳಿತಿತ್ತು.

Mothers' Education and Reading Level

Age	Mothers with no schooling	Mothers with schooling	Total	% Mothers who cannot read Level 1 (Std 1) text	% Mothers who CAN read Level 1 (Std 1) text	Total
Age : 17-25	37.6	62.4	100	41.0	59.0	100
Age : 26-30	46.0	54.0	100	50.5	49.5	100
Age : 31-35	53.3	46.7	100	57.6	42.4	100
Age : 36-45	60.6	39.4	100	65.6	34.4	100
Age : 46-55	74.6	25.4	100	79.6	20.4	100
Age : 17-55	51.1	48.9	100	55.5	44.5	100


Mothers' Education and Children Out of School

% of /	ALL child	lren 6-14	% of all BOYS 6-14				% of all GIRLS 6-14				
Mothers' education	In school	Out of school	Total	Mothers' education	In school	Out of school	Total	Mothers' education	In school	Out of school	Total
No schooling	92.0	8.0	100	No schooling	93.3	6.7	100	No schooling	90.7	9.3	100
Schooling	98.7	1.3	100	Schooling	98.9	1.1	100	Schooling	98.6	1.4	100
Total	95.1	4.9	100	Total	95.9	4.1	100	Total	94.3	5.7	100

Mothers' Education and Children's Learning

	Reading : % Children 6-8 year olds in school who CAN read					: % Childr n school wh	en 6-8 year ol 10 CAN	ds
Mothers' education	Nothing	Letters, words or more	Total		Mothers' education	NOT recognize numbers	Recognize numbers or do more	Total
No schooling	25.3	74.7	100		No schooling	39.4	60.6	100
Schooling	10.2	89.8	100		Schooling	21.5	78.5	100
Total	17.4	82.6	100		Total	30.0	70.0	100

KARNATAKA RURAL



Performance of Districts

	Anganwadi or school	Out of school		Mothers' Reading	Std : Learnin			3-5 : g levels
Districts	% Children (Age 3-5) in Anganwadi or school	% Children (Age: 6-14) Out of School	% Children (Age: 6-14) in Private school		% Children (Std 1-2) who CAN read letters, words or more	% Children (Std 1-2) who CAN recognize numbers or more	. ,	% Children (Std 3-5) who CAN do subtraction or more
Belgaum	93.9	3.1	18.5	52.7	83.7	73.0	71.1	46.7
Bagalkot	94.4	7.1	13.6	31.8	65.6	45.4	38.7	29.8
Bijapur	98.4	8.6	6.4	28.3	63.6	49.7	54.5	47.7
Gulbarga	67.6	18.0	6.6	19.6	73.1	59.9	44.4	32.6
Bidar	90.1	2.2	22.8	44.9	74.6	71.7	49.4	41.3
Raichur	64.9	15.5	4.0	20.2	48.8	36.3	47.4	44.2
Koppal	88.9	9.8	10.9	21.8	66.3	57.8	48.8	42.6
Gadag	89.6	7.7	8.5	39.1	66.9	39.4	35.4	22.3
Dharwad	90.2	2.6	9.7	41.9	59.3	42.4	44.4	19.3
Uttara Kannada	88.8	1.8	2.8	52.8	97.0	79.9	59.1	62.5
Haveri	92.8	2.8	8.3	43.4	71.3	60.1	54.2	38.1
Bellary	86.8	6.9	12.4	25.4	67.3	48.5	45.5	36.5
Chitradurga	85.5	2.6	9.1	44.7	94.2	76.6	51.9	52.7
Davanagere	86.8	4.1	22.7	39.5	79.2	59.7	56.7	34.4
Shimoga	74.6	2.2	16.3	51.0	94.8	85.9	68.9	63.4
Udupi	88.1	0.5	39.6	73.0	92.2	87.5	89.2	81.5
Chickmagalur	90.8	2.8	21.6	62.6	92.1	91.4	61.6	55.3
Tumkur	88.6	0.9	15.3	45.7	86.1	62.3	60.6	39.4
Kolar	98.0	1.0	19.8	49.3	78.2	36.4	54.5	38.3
Bangalore	84.7	2.0	42.0	53.7	71.0	64.1	57.6	57.1
Bangalore Rural	91.6	2.6	19.8	51.6	79.8	75.3	60.2	55.5
Mandya	85.5	1.2	15.6	49.8	91.8	68.0	42.0	48.2
Hassan	90.8	1.7	20.4	55.9	91.7	76.0	59.1	62.5
Dakshina Kannada	90.8	0.9	37.6	80.5	93.4	81.6	82.0	59.2
Kodagu	96.3	1.4	21.8	66.7	97.2	90.1	80.5	59.8
Mysore	84.5	1.4	22.2	43.5	83.7	59.7	54.4	52.5
Chamaraj Nagar	95.9	1.3	12.5	36.6	84.5	70.5	52.6	37.5
Total	87.0	4.9	16.0	44.5	78.4	63.5	56.1	45.9