

CHHATTISGARH RURAL

All analysis based on data from 16 out of 16 districts

Enrollment

9	SCHOOL ENROLLMENT AND OUT OF SCHOOL CHILDREN											
		Children in each different types		% Children out of school	Total							
	Govt.	Pvt.	Other (Madarsa + EGS)	Not in school (Never enrolled + drop out)	Total							
Age : 7-16 ALL	80.2	7.9	0.1	11.8	100							
Age : 7-10 ALL	86.1	9.2	0.1	4.6	100							
Age: 7-10 BOYS	85.0	10.5	0.1	4.4	100							
Age : 7-10 GIRLS	87.2	7.8	0.1	4.9	100							
Age : 11-14 ALL	82.1	6.5	0.1	11.3	100							
Age: 11-14 BOYS	83.3	7.7	0.1	9.0	100							
Age: 11-14 GIRLS	80.9	5.4	0.1	13.6	100							
Age : 15-16 ALL	62.1	7.7	0.1	30.1	100							
Age: 15-16 BOYS	64.3	8.9	0.0	26.8	100							
Age: 15-16 GIRLS	59.8	6.5	0.1	33.6	100							

Age and Class

	AGE BY STANDARD FOR SCHOOL CHILDREN												
Std.	% Children in each standard by age												
Stu.	5	6	7	8	9	10	11	12	13	14	15	16	Total
I	16.9	54.9	21.4	4.2	0.8		1.8					100	
II	2.4	10.0	35.5	39.1	7.4	4.0			1.3	7			100
III	1.	6	5.9	32.9	40.0	12.8	2.1			4.7			100
IV		1.9		5.9	24.8	49.5	8.8	5.4		3.	7		100
V		3.	1		4.3	29.8	38.1	15.2	3.9		5.7		100
VI	2.1 5.			5.9	21.2	47.3	13.5	6.3	3.	7	100		
VII	2.3				3.6	28.0	43.0	13.2	7.9	2.0	100		
VIII				3.1				5.8	25.3	41.7	17.3	6.9	100



Young Children

IN BALWADI / ANGANWADI OR IN SCHOOL										
% Children in pre-school or school										
	balwadi or yanwadi	I	n scho	ool	oing nere					
	In balw or anganw	Govt.	Pvt.	Other	Not going anywhere	Total				
Age: 3 ALL	64.6		1.3		34.0	100				
Age: 4 ALL	74.1		4.1			100				
Age: 5 ALL	56.0	23.9 7.3 0.1		12.8	100					
Age: 6 ALL	7.3	76.4	11.5	4.8	100					

102 ASER 2006

CHHATTISGARH RURAL



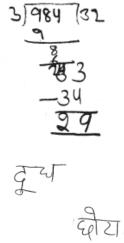
Learning Level

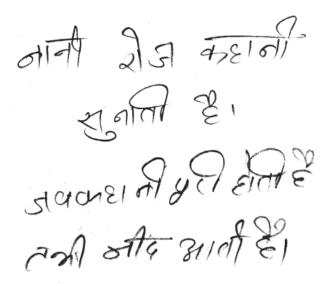
	Reading: % Children who CAN read											
Std.	Nothing	Letter	Word	Level 1 (Std 1) text	Level 2 (Std 2) text	Total						
I	33.5	49.7	13.8	1.4	1.6	100						
II	10.6	46.5	36.1	4.6	2.2	100						
III	2.9	19.3	41.7	25.0	11.2	100						
IV	1.4	9.7	21.8	41.3	25.8	100						
V	1.1	5.6	10.7	28.8	53.9	100						
VI	0.4	2.8	5.1	19.9	71.9	100						
VII	0.1	0.7	3.9	9.8	85.6	100						
VIII	0.3	1.3	0.6	7.2	90.7	100						
Total	7.7	19.8	18.3	16.9	37.3	100						

	Arithmetic : % Children who CAN										
Std.	Nothing	Recognize numbers	Divide	Total							
I	53.6	43.0	1.9	1.5	100						
II	23.7	69.0	5.8	1.6	100						
III	10.6	52.1	30.2	7.1	100						
IV	5.0	38.0	39.4	17.5	100						
V	3.0	19.6	39.1	38.4	100						
VI	2.0	11.2	40.6	46.3	100						
VII	0.4	5.2	33.6	60.8	100						
VIII	0.5	4.7	23.8	71.0	100						
Total	14.5	33.2	25.4	26.9	100						

Comprehension : % Readers (Level 2) who CAN										
Std.	Answer at least one question	Answer both questions	Solve at least one word problem	Solve both word problems						
III	94.5	68.4	84.9	63.9						
IV	92.3	68.7	84.7	59.3						
V	95.6	77.9	86.7	64.1						
VI	97.6	80.5	88.3	60.7						
VII	99.2	84.6	93.4	68.7						
VIII	98.6	87.0	94.4	74.1						
Total	97.3	81.2	90.4	66.6						

Writing: % Children who CAN correctly write							
Std.	One simple dictated sentence						
I	21.2						
II	41.4						
III	70.3						
IV	84.1						
V	92.0						
VI	96.1						
VII	97.6						
VIII	98.2						
Total	71.4						





ASER 2006 103

Mothers

Mothers' Reading Level and Class

Age	% Mothers in each age category
Age : 17-25	16.9
Age : 26-30	29.5
Age : 31-35	25.1
Age : 36-45	24.2
Age : 46-55	4.4
Age : 17-55	100

Mothers who have studied upto :	% Readers among these mothers
No schooling	1.3
Std I	57.0
Std II	43.9
Std III	67.5
Std IV	90.8
Std V and above	97.5
TOTAL	54.7

सोनू बाग में खेल रहा था। वहाँ आम के बहुत पेड़ थे। सोनू ने एक आम तोड़ा। आम बहुत मीठा था।

Mothers' Education and Reading Level

Age	Mothers with no schooling	Mothers with schooling	Total	% Mothers who cannot read Level 1 (Std 1) text	% Mothers who CAN read Level 1 (Std 1) text	Total
Age : 17-25	38.7	61.3	100	24.1	75.9	100
Age: 26-30	49.9	50.1	100	37.8	62.2	100
Age : 31-35	62.9	37.1	100	52.0	48.0	100
Age : 36-45	71.1	28.9	100	60.3	39.7	100
Age : 46-55	78.1	21.9	100	77.1	22.9	100
Age : 17-55	57.6	42.4	100	45.2	54.8	100

Mothers' Education and Children Out of School

% of <i>I</i>	ALL child	lren 6-1	4	% of	% of all BOYS 6-14			% of all GIRLS 6-14			
Mothers' education	In school	Out of school	Total	Mothers' education	In school	Out of school	Total	Mothers' education	In school	Out of school	Total
No schooling	89.9	10.1	100	No schooling	91.7	8.3	100	No schooling	88.1	11.9	100
Schooling	97.0	3.0	100	Schooling	97.7	2.3	100	Schooling	96.2	3.8	100
Total	92.7	7.3	100	Total	94.1	6.0	100	Total	91.3	8.7	100

Mothers' Education and Children's Learning

Reading : % Children 6-8 year olds in school who CAN read								
Mothers' Nothing Letters, words or more Total								
No schooling	18.5	81.6	100					
Schooling	14.1	85.9	100					
Total	16.6	83.4	100					

Arithmetic: % Children 6-8 year olds in school who CAN								
Mothers' education	NOT recognize numbers	Recognize numbers or do more	Total					
No schooling	35.1	64.9	100					
Schooling	26.7	73.3	100					
Total	31.5	68.5	100					


104 ASER 2006





Performance of districts

Districts	Anganwadi or school	Out of school		Mothers' Reading			Std 3-5 : Learning levels		
	% Children (Age 3-5) in Anganwadi or school	% Children (Age: 6-14) Out of School	% Children (Age: 6-14) in Private school	% mothers who CAN READ	% Children (Std 1-2) who CAN read letters, words or more	% Children (Std 1-2) who CAN recognize numbers or more		% Children (Std 3-5) who CAN do subtraction or more	
Koriya	96.3	9.4	2.9	80.4	48.2	35.0	76.6	67.1	
Surguja	94.2	10.2	11.5	75.9	68.5	53.0	82.8	64.0	
Jashpur	82.6	7.3	23.0	43.6	81.8	54.8	60.9	52.4	
Raigarh	59.3	5.3	14.1	48.4	72.0	47.7	42.6	36.4	
Korba	51.4	7.1	2.1	58.1	87.5	55.2	46.7	35.2	
Janjgir	85.2	6.5	12.3	71.7	91.4	70.0	54.1	47.9	
Bilaspur	67.5	11.4	12.7	74.7	92.4	75.8	65.2	60.0	
Kabirdham (Kawardha)	60.6	6.6	10.4	30.9	56.8	45.2	54.1	53.7	
Rajnandgaon	95.1	2.5	4.0	56.9	90.8	60.2	65.1	57.7	
Durg	61.4	3.8	5.7	58.4	84.9	79.6	60.8	56.2	
Raipur	60.7	2.7	7.8	80.2	77.7	47.0	56.6	38.2	
Mahasamund	85.0	2.1	5.1	38.7	39.0	45.2	62.4	82.5	
Dhamtari	58.2	5.9	8.5	56.0	99.6	98.4	95.9	94.7	
Kanker	89.0	6.0	1.9	36.9	80.4	77.0	62.4	80.8	
Bastar	100.0	18.6	1.5	17.6	88.0	79.0	59.9	83.0	
Dantewada	Data for this district is incomplete								
Total	76.6	7.3	8.5	54.8	77.3	60.7	60.8	56.6	



ASER 2006 105