
ANDAMAN & NICOBAR RURAL



Performance of districts

	Anganwadi or school	Out of school		Mothers' Reading		Std 1-2 : Learning levels		3-5 : g levels
Districts	% Children (Age 3-5) in Anganwadi or school	% Children (Age: 6-14) Out of School	% Children (Age: 6-14) in Private school	mothers who	% Children (Std 1-2) who CAN read letters, words or more	1-2) who	CAN read Level 1 (Std 1) text	(Std 3-5) who CAN
Andaman & Nicobar	90.0	1.5	8.5	64.9	87.0	84.2	61.0	76.9
Total	90.0	1.5	8.5	64.9	87.0	84.2	61.0	76.9



ANDHRA PRADESH RURAL



Performance of districts


	Anganwadi or school	Out of school		Mothers' Reading	Std : Learnin			3-5 : g levels
Districts	% Children (Age 3-5) in Anganwadi or school	% Children (Age: 6-14) Out of School	% Children (Age: 6-14) in Private school		% Children (Std 1-2) who CAN read letters, words or more	% Children (Std 1-2) who CAN recognize numbers or more	,	% Children (Std 3-5) who CAN do subtraction or more
Adilabad	80.1	5.5	22.8	73.6	87.8	65.1	51.2	60.2
Nizamabad	89.9	0.5	13.8	59.3	83.6	79.2	75.0	77.2
Karimnagar	91.2	0.4	44.6	89.2	91.7	81.8	79.5	77.4
Medak	88.7	3.4	25.7	63.1	66.3	53.3	60.4	50.5
Rangareddy	95.6	6.7	26.5	50.4	94.2	90.9	67.8	79.6
Mahbubnagar	87.7	4.6	21.9	41.7	82.5	59.4	52.5	64.2
Nalgonda	89.7	3.5	23.1	51.4	92.6	86.5	74.7	83.3
Warangal	80.4	2.0	26.9	89.9	76.0	67.9	57.5	68.7
Khammam	85.9	7.9	12.8	60.3	87.4	77.6	59.4	70.8
Srikakulam	84.9	3.5	18.8	61.2	87.3	76.7	66.4	77.5
Vizianagaram	90.6	6.3	8.6	61.7	95.7	87.8	68.4	63.5
Visakhapatnam	90.1	3.3	17.2	67.5	91.3	82.0	67.0	79.6
East Godavari	94.4	0.9	9.7	64.6	74.3	63.0	14.2	48.2
West Godavari	87.8	8.3	9.3	59.5	82.5	80.3	37.0	64.1
Krishna	78.4	2.3	23.9	53.8	94.4	90.1	74.8	78.0
Guntur	95.6	8.2	6.6	90.9	97.1	97.6	56.0	77.0
Nellore	98.4	2.5	18.5	60.8	95.8	88.0	74.6	86.4
Cuddapah	85.0	4.1	29.9	96.0	94.6	93.8	61.9	74.5
Kurnool	95.5	7.5	16.4	42.0	93.8	91.8	80.7	84.9
Anantapur	82.6	4.5	14.4	55.7	81.6	75.8	55.4	66.4
Chittoor			Data	for this dis	trict is incomp	lete		
Total	89.4	4.2	18.5	63.5	87.1	79.1	59.7	71.7

ARUNACHALPRADESH RURAL



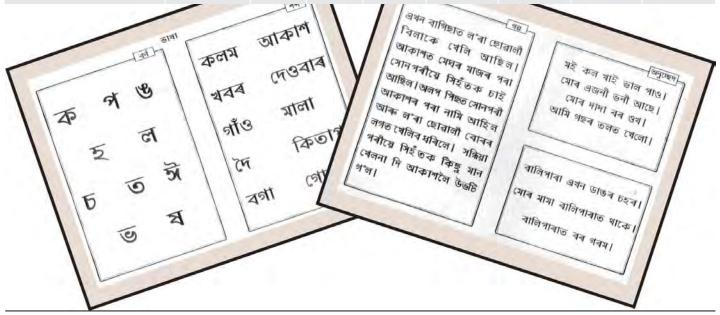
Performance of districts

	Anganwadi or school	Out of school	IIIVacc	Mothers' Reading		1-2 : g levels		3-5 : g levels
Districts	% Children (Age 3-5) in Anganwadi or school	% Children (Age: 6-14) Out of School	% Children (Age: 6-14) in Private school		% Children (Std 1-2) who CAN read letters, words or more	1-2) who	CAN read Level 1 (Std 1) text	% Children (Std 3-5) who CAN do subtraction or more
Tawang	77.0	12.5	7.0	27.1	79.1	75.5	56.7	73.8
East Kameng			Data	for this dis	trict is incomp	lete		
Papumpare	90.0	3.8	26.7	67.5	97.8	96.3	80.1	84.9
Upper Subansiri	52.8	7.4	11.6	54.7	25.5	24.2	76.3	74.8
East Siang	61.9	4.6	11.7	72.1	95.5	77.5	49.1	71.9
Dibang Valley	77.5	3.0	17.8	89.5	70.6	69.0	79.2	85.9
Lohit	70.1	7.4	11.0	41.8	94.0	79.4	61.7	81.9
Tirap	46.1	11.7	24.7	39.5	73.6	62.0	48.5	61.9
Total	68.7	7.7	15.7	48.3	75.6	66.0	58.7	72.8





	Anganwadi or school	Out of school	Private school	Mothers' Reading	Std : Learnin			3-5: ng levels % Children (Std 3-5) who CAN do subtraction or more 29.7 77.1 64.4 81.7 67.2 55.6 61.7 90.7 69.3 71.4	
Districts	% Children (Age 3-5) in Anganwadi or school	% Children (Age: 6-14) Out of School	% Children (Age: 6-14) in Private school	% mothers who CAN READ	% Children (Std 1-2) who CAN read letters, words or more	% Children (Std 1-2) who CAN recognize numbers or more	% Children (Std 3-5) who CAN read Level 1 (Std 1) text or more	Children (Std 3-5) who CAN do subtraction	
Kokrajhar	55.3	16.3	5.4	53.0	66.7	24.5	22.2	29.7	
Dhubri	93.3	2.2	8.8	65.9	66.1	65.6	72.9	77.1	
Goalpara	92.8	4.0	5.6	71.0	78.6	67.9	65.7	64.4	
Bongaigaon	75.9	2.3	11.4	74.0	81.3	72.1	75.5	81.7	
Barpeta	80.4	2.9	8.7	54.2	26.3	26.3	65.5	67.2	
Kamrup	82.6	3.2	5.4	50.3	78.9	54.9	55.9	55.6	
Nalbari	80.1	4.5	16.7	58.3	78.7	56.1	39.8	61.7	
Darrang	96.7	0.8	6.4	36.8	99.2	98.8	86.9	90.7	
Marigaon	84.2	6.7	1.9	67.9	71.4	56.8	66.0	69.3	
Nagaon	73.9	5.2	9.5	60.4	67.6	56.9	74.9	71.4	
Sonitpur	90.9	3.0	7.6	43.8	21.2	24.2	52.4	55.3	
Lakhimpur	79.8	3.8	12.0	61.0	57.9	58.4	72.5	73.7	
Dhemaji	94.6	5.0	6.3	66.7	88.9	67.5	82.8	76.7	
Dibrugarh	82.3	9.7	19.9	46.4	92.2	76.6	71.6	68.1	
Sibsagar			Data	for this dis	strict is incon	nplete			
Jorhat	95.0	3.0	16.4	78.9	91.0	89.2	79.7	83.5	
Golaghat	67.2	5.5	14.6	71.1	82.2	72.1	62.9	66.3	
Total	81.3	4.4	9.6	57.3	68.5	58.2	67.1	69.5	






	Anganwadi or school	Out of school		Mothers' Reading	Std 1 Learning			3-5 : g levels
Districts	% Children (Age 3-5) in Anganwadi or school	% Children (Age: 6-14) Out of School	% Children (Age: 6-14) in Private school		% Children (Std 1-2) who CAN read letters, words or more	% Children (Std 1-2) who CAN recognize numbers or more		% Children (Std 3-5) who CAN do subtraction or more
Pashchimi Champaran	47.5	15.7	16.0	15.9	58.8	39.3	70.4	63.6
Purba Champaran	80.1	5.7	15.8	26.5	71.0	57.8	67.7	69.9
Sheohar	38.4	30.1	5.3	25.1	85.9	77.3	80.0	82.3
Sitamarhi	38.8	17.1	10.3	27.5	65.8	37.0	63.1	61.6
Madhubani	45.8	14.9	7.2	20.2	55.4	36.5	70.8	69.0
Supaul	42.0	21.7	4.0	21.2	72.3	52.1	68.1	73.4
Araria	55.4	28.1	7.4	18.4	72.3	47.3	61.3	57.0
Kishanganj	40.4	24.7	7.8	19.1	66.5	55.6	70.7	71.4
Purnia	62.8	16.3	2.6	38.7	87.1	75.8	79.9	83.7
Katihar	48.8	18.7	5.3	37.6	92.5	79.8	77.8	79.8
Madhepura	49.6	17.9	14.8	26.8	66.9	51.3	64.6	67.6
Saharsa	60.3	14.6	10.3	19.0	70.9	58.5	71.1	77.8
Darbhanga	51.5	22.4	7.7	20.0	68.4	56.5	61.9	64.4
Muzaffarpur	56.1	9.6	11.2	36.3	68.3	56.7	71.4	70.5
Gopalganj	94.8	4.9	16.3	47.9	73.9	64.8	79.7	82.5
Siwan	66.0	5.5	24.2	34.7	75.1	62.1	65.2	70.3
Saran	54.5	11.0	10.7	34.2	74.5	59.5	69.5	72.8
Vaishali	43.6	9.8	13.1	39.2	73.2	64.4	61.0	68.1
Samastipur	47.0	10.6	8.0	38.6	67.9	56.4	74.6	73.7
Begusarai	52.3	9.4	14.6	36.5	69.5	55.6	82.7	83.8
Khagaria	44.5	12.0	10.2	31.4	82.5	66.1	84.1	84.5
Bhagalpur	64.8	10.3	18.6	41.6	64.8	46.3	64.5	67.8
Banka	47.4	13.3	15.0	33.3	51.3	34.6	56.7	62.7
Munger	68.7	11.2	19.6	46.9	79.6	66.7	78.1	86.5
Lakhisarai	73.3	12.1	11.9	36.4	71.7	53.6	73.9	75.4
Sheikhpura	71.5	11.7	9.5	36.4	66.7	58.4	74.5	77.0
Nalanda	61.5	16.6	10.0	28.5	65.5	51.5	66.8	66.8
Patna	69.4	6.3	17.0	49.9	69.0	61.8	81.9	84.4
Bhojpur	73.3	12.2	8.2	36.9	78.4	67.7	65.2	73.0
Buxar	74.3	6.8	12.1	39.6	78.4	63.9	70.6	73.3
Kaimur (Bhabua)	64.2	3.1	7.3	40.2	78.9	66.7	72.2	74.0
Rohtas	78.4	6.1	16.7	34.0	74.7	60.0	69.1	66.5
Jahanabad	61.4	8.0	10.2	37.5	46.8	35.4	63.1	63.9
Aurangabad	96.1	9.3	3.7	40.5	71.1	59.6	69.9	71.8
Gaya	43.9	12.3	7.0	35.8	73.8	65.4	73.7	75.0
Nawada	54.4	14.9	16.9	31.8	72.7	67.2	78.3	78.5
Jamui	61.0	12.0	12.5	33.4	73.3	55.9	68.5	72.1
Total	57.7	12.8	11.5	32.3	70.1	56.0	70.6	72.4






	Anganwadi or school	Out of school		Mothers' Reading	Std : Learnin			3-5 : g levels	
Districts	% Children (Age 3-5) in Anganwadi or school	% Children (Age: 6-14) Out of School	% Children (Age: 6-14) in Private school		% Children (Std 1-2) who CAN read letters, words or more	% Children (Std 1-2) who CAN recognize numbers or more		% Children (Std 3-5) who CAN do subtraction or more	
Koriya	96.3	9.4	2.9	80.4	48.2	35.0	76.6	67.1	
Surguja	94.2	10.2	11.5	75.9	68.5	53.0	82.8	64.0	
Jashpur	82.6	7.3	23.0	43.6	81.8	54.8	60.9	52.4	
Raigarh	59.3	5.3	14.1	48.4	72.0	47.7	42.6	36.4	
Korba	51.4	7.1	2.1	58.1	87.5	55.2	46.7	35.2	
Janjgir	85.2	6.5	12.3	71.7	91.4	70.0	54.1	47.9	
Bilaspur	67.5	11.4	12.7	74.7	92.4	75.8	65.2	60.0	
Kabirdham (Kawardha)	60.6	6.6	10.4	30.9	56.8	45.2	54.1	53.7	
Rajnandgaon	95.1	2.5	4.0	56.9	90.8	60.2	65.1	57.7	
Durg	61.4	3.8	5.7	58.4	84.9	79.6	60.8	56.2	
Raipur	60.7	2.7	7.8	80.2	77.7	47.0	56.6	38.2	
Mahasamund	85.0	2.1	5.1	38.7	39.0	45.2	62.4	82.5	
Dhamtari	58.2	5.9	8.5	56.0	99.6	98.4	95.9	94.7	
Kanker	89.0	6.0	1.9	36.9	80.4	77.0	62.4	80.8	
Bastar	100.0	18.6	1.5	17.6	88.0	79.0	59.9	83.0	
Dantewada	Data for this district is incomplete								
Total	76.6	7.3	8.5	54.8	77.3	60.7	60.8	56.6	

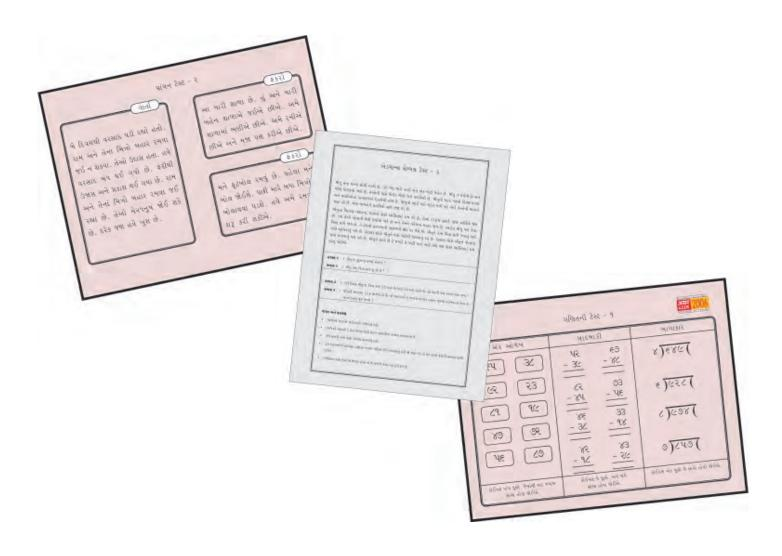


DADRA & NAGAR HAVELI RURAL



Performance of districts


	Anganwadi or school	Out of school		Mothers' Reading		1-2 : g levels	Std 3-5 : Learning levels	
Districts	% Children (Age 3-5) in Anganwadi or school	% Children (Age: 6-14) Out of School	% Children (Age: 6-14) in Private school	mothers who	% Children (Std 1-2) who CAN read letters, words or more	1-2) who	CAN read Level 1 (Std 1) text	% Children (Std 3-5) who CAN do subtraction or more
Dadra & Nagar Haveli	76.6	6.3	17.2	40.4	85.7	70.1	66.4	59.1
Total	76.6	6.3	17.2	40.4	85.7	70.1	66.4	59.1





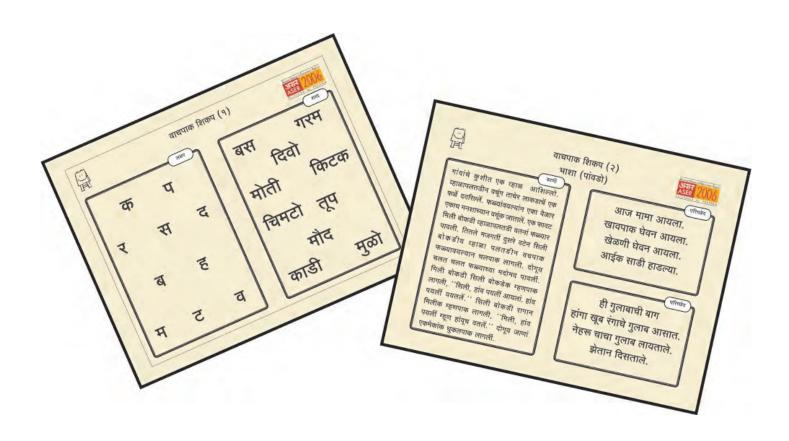


	Anganwadi or school	Out of school	·····	Mothers' Reading		1-2 : g levels	Std 3-5 : Learning levels	
Districts	% Children (Age 3-5) in Anganwadi or school	% Children (Age: 6-14) Out of School	% Children (Age: 6-14) in Private school	% mothers who CAN READ	% Children (Std 1-2) who CAN read letters, words or more	1-2) who	CAN read Level 1 (Std 1) text	% Children (Std 3-5) who CAN do subtraction or more
Diu	85.9	3.4	4.3	36.4	68.6	51.5	48.8	36.9
Daman	98.5	0.3	29.4	84.2	99.4	95.3	89.0	85.5
Total	95.3	1.0	23.2	75.3	91.5	84.1	79.6	74.2





	Anganwadi or school	Out of school		Mothers' Reading		1-2 : g levels	Std 3-5 : Learning levels	
Districts	% Children (Age 3-5) in Anganwadi or school	% Children (Age: 6-14) Out of School	% Children (Age: 6-14) in Private school	% mothers who CAN READ	% Children (Std 1-2) who CAN read letters, words or more	% Children (Std 1-2) who CAN recognize numbers or more	CAN read Level 1 (Std 1) text	% Children (Std 3-5) who CAN do subtraction or more
North Goa	88.9	2.6	38.4	85.8	96.1	74.7	88.7	82.3
South Goa	95.8	0.5	48.0	74.7	97.2	87.9	84.5	83.9
Total	92.3	1.6	43.0	80.9	96.6	80.7	86.8	83.0





	Anganwadi or school	Out of school		Mothers' Reading				3-5 : g levels
Districts	% Children (Age 3-5) in Anganwadi or school	% Children (Age: 6-14) Out of School	% Children (Age: 6-14) in Private school		% Children (Std 1-2) who CAN read letters, words or more	% Children (Std 1-2) who CAN recognize numbers or more	,	% Children (Std 3-5) who CAN do subtraction or more
Kachchh	80.5	11.3	3.8	26.5	54.9	36.1	58.1	44.3
Banas Kantha	90.5	16.4	0.2	11.6	67.3	49.2	46.6	47.5
Patan	87.2	4.1	10.5	43.5	98.4	93.1	92.4	91.0
Mehsana	78.9	1.8	3.0	70.7	85.2	58.8	75.0	75.0
Sabar Kantha	95.6	4.3	11.7	49.3	88.3	77.0	83.9	76.9
Gandhinagar	96.8	0.7	1.9	51.4	92.8	88.3	77.8	74.1
Ahmedabad	63.8	7.4	6.6	44.7	57.3	51.3	34.9	34.4
Surendranagar	84.0	8.7	1.1	39.6	73.0	53.6	58.8	57.3
Rajkot	79.1	4.4	11.1	42.2	78.5	63.7	63.8	54.3
Jamnagar	76.0	2.9	11.2	48.7	77.3	64.8	71.9	71.4
Porbandar	99.6	3.6	0.9	54.8	82.4	62.0	67.0	66.9
Junagadh	84.9	3.1	6.2	37.4	73.2	56.2	64.1	56.9
Amreli	94.0	0.7	4.5	67.1	94.6	92.9	80.9	75.3
Bhavnagar	75.6	7.0	6.2	43.2	63.7	39.3	59.3	42.1
Anand	91.8	5.2	9.5	59.0	80.2	57.1	69.2	60.3
Kheda	90.3	4.3	6.5	63.6	81.6	69.1	71.0	81.3
Panch Mahals	93.3	4.2	0.3	33.8	86.6	50.0	70.8	67.6
Dahod	92.0	8.0	1.9	24.5	95.3	84.3	74.5	73.4
Vadodara	98.5	3.2	0.6	50.7	78.6	62.8	62.2	55.5
Narmada	95.8	0.7	0.8	32.6	87.2	82.1	79.4	81.6
Bharuch	74.0	2.2	1.5	62.3	71.6	34.3	51.3	51.9
Surat	89.1	5.1	7.0	54.9	83.2	73.1	72.8	77.1
The Dangs	81.5	9.7	3.4	51.4	85.3	75.1	72.6	72.1
Navsari	80.4	1.2	1.6	62.0	83.8	74.4	77.9	69.7
Valsad	82.7	3.0	6.9	68.7	83.9	73.4	64.1	62.2
Total	86.2	5.6	5.1	47.0	78.5	61.9	66.5	62.7





	Anganwadi or school	Out of school		Mothers' Reading		1-2 : g levels		3-5 : g levels
Districts	% Children (Age 3-5) in Anganwadi or school	% Children (Age: 6-14) Out of School	% Children (Age: 6-14) in Private school		% Children (Std 1-2) who CAN read letters, words or more	% Children (Std 1-2) who CAN recognize numbers or more		% Children (Std 3-5) who CAN do subtraction or more
Ambala	88.8	1.0	42.4	67.2	99.4	91.3	77.6	77.2
Bhiwani	77.9	2.5	53.4	59.0	83.2	73.6	84.5	82.6
Fatehabad	87.1	8.0	34.7	35.4	63.2	45.5	71.4	63.5
Hisar	93.0	5.0	41.0	50.5	86.7	77.0	89.9	86.6
Jhajjar	83.9	1.2	51.7	62.9	80.1	78.1	84.8	86.9
Jind	90.0	2.7	43.4	46.5	88.4	78.6	90.5	88.6
Kaithal	77.7	2.5	44.7	34.4	82.1	71.5	76.8	78.5
Karnal	87.8	1.5	60.2	66.0	78.0	61.5	79.3	79.3
Kurukshetra	80.3	2.0	45.4	64.7	79.2	66.0	79.4	72.8
Mahendragarh	80.6	1.0	51.3	42.8	77.8	63.7	77.0	76.6
Panchkula	90.8	1.7	32.8	54.2	93.1	85.1	79.6	82.4
Panipat	84.1	2.1	45.6	49.6	80.4	71.5	80.7	77.2
Rewari	89.1	0.8	53.0	72.6	92.8	86.4	81.5	85.4
Rohtak	82.1	1.2	42.6	62.4	81.5	69.2	75.9	77.1
Sirsa	97.9	6.6	33.9	38.4	74.5	67.0	71.4	83.5
Sonipat	92.7	1.4	46.7	62.8	87.6	65.9	82.8	83.8
Yamunanagar	74.7	6.5	26.4	50.2	79.3	64.2	78.0	72.1
Mewat	40.3	24.1	14.9	11.2	39.5	28.1	62.1	57.7
Faridabad	59.1	10.3	44.6	21.8	63.5	44.0	69.5	65.7
Gurgaon	65.6	6.4	54.3	51.9	72.1	48.4	78.3	65.6
Total	80.6	4.9	43.1	50.3	78.2	65.8	79.6	78.1
बिडिया का एक जव्या था। यह बिडिया का एक जव्या था। यह बहुत शरारती था। जब यह किसी बहुत शरारती था। जब यह किसी को उड़ते देखता तो उसको पंख मन उड़ने को करता। उसके पंख मन उड़ने को करता। उसके पं कोट थे इसलिये यह चौराले में पाता था। जब यह चौराले में पाता था। जब यह चौराले में अकेला था, उसने उड़ने की अकेला था, उसने उड़ने की कोशिया थी। मगर यह नीये कोशिया थी। ताता वह नीये ताताब में जा निया। चीन्ही की जावा चौर उसे तालाब से बाहर मुकाला।	मेरे घर में दा पर एक छोटा है. दूसरा बड़ा छोटे पर में सोता हैं बड़े वाले पर मेरा आई से नानी रोज कहानी सु कहानी राजा की ह जब कहानी पूरी तमी नुझे नीद	京 き で で で で で で で で で で で で で で で で で で	विकार को पूरा कंपार विकार को की कार्यक प्रतिकेश कर प्रकार की विकार और कर का की किया को करने की की कार्यक के विकार की कार्यक के विकार की कार्यक के विकार की की कार्यक के विकार की की की की की कार्यक की की की की की की कार्यक की	सर्व क्यांत है। क्यांत से क्यांत क्य	क्या शामी के क्या शामी के क्या शामी के क्या शाम के क्या शाम कर क्या शाम शाम शाम शाम शाम शाम शाम शाम शाम शा	पढ़ने का टेस्ट प न ह भ	(2)	नारी

HIMACHAL PRADESH RURAL



Performance of districts

	Anganwadi or school	Out of school	Private school	Reading We Children (Std 1-2) who CAN read letters, words CAN Learning levels Learning levels We Children (Std (Std 3-5) who CAN read Level 1				3-5 : g levels
Districts	% Children (Age 3-5) in Anganwadi or school	% Children (Age: 6-14) Out of School	% Children (Age: 6-14) in Private school	mothers who CAN	(Std 1-2) who CAN read letters, words	Children (Std 1-2) who CAN recognize numbers	CAN read Level 1 (Std 1) text	% Children (Std 3-5) who CAN do subtraction or more
Bilaspur	70.7	0.9	24.3	75.2	92.5	91.0	70.6	76.9
Chamba	72.0	5.7	3.9	37.7	71.3	57.2	62.5	57.4
Hamirpur	84.1	0.2	27.0	94.4	100.0	98.0	95.5	93.5
Kangra	74.0	0.0	24.4	86.1	79.6	68.5	66.9	65.5
Kinnaur	86.1	0.6	16.3	64.4	95.6	91.0	81.2	84.5
Kullu	82.1	1.2	12.3	55.0	94.4	85.6	80.3	79.4
Lahul & Spiti	98.6	0.5	16.2	37.8	97.2	93.3	84.0	88.2
Mandi	46.3	1.6	12.5	74.8	93.6	84.7	75.6	79.8
Shimla	72.4	1.8	25.4	75.7	89.7	78.7	87.6	75.2
Sirmaur	71.2	2.8	12.6	54.8	73.9	62.8	60.1	54.7
Solan	75.2	0.7	21.8	71.9	79.2	68.5	79.8	77.2
Una	85.6	0.2	25.2	81.4	91.0	83.0	76.8	70.3
Total	70.8	1.3	19.0	73.0	86.0	77.0	74.1	72.1



JAMMU & KASHMIR RURAL



Performance of districts

	Anganwadi or school	Out of school	Private school	Mothers' Reading		1-2 : g levels		3-5 : g levels
Districts	% Children (Age 3-5) in Anganwadi or school	% Children (Age: 6-14) Out of School	% Children (Age: 6-14) in Private school		% Children (Std 1-2) who CAN read letters, words or more	% Children (Std 1-2) who CAN recognize numbers or more		% Children (Std 3-5) who CAN do subtraction or more
Anantnag	67.4	5.3	34.3	18.6	88.3	85.5	52.8	71.2
Badgam	77.3	6.4	25.8	34.0	96.8	73.7	73.7	85.3
Baramula	80.0	2.9	43.2	37.4	91.3	84.2	50.9	67.1
Doda	62.2	6.1	20.4	22.1	98.2	95.4	78.7	94.0
Jammu	71.3	0.4	50.0	71.8	59.2	54.0	48.7	54.6
Kathua	84.3	1.1	43.3	71.4	90.6	71.0	86.7	85.5
Kupwara	68.1	2.3	28.9	40.8	90.8	77.8	68.2	82.1
Leh (Ladakh)	83.8	1.5	34.3	53.9	94.1	93.5	66.0	87.5
Pulwama	86.6	5.2	40.9	17.2	89.6	79.7	58.4	78.7
Punch	26.7	17.4	15.2	45.4	76.9	63.1	11.6	26.9
Rajauri	70.9	0.3	25.0	80.9	100.0	100.0	42.1	100.0
Srinagar	78.1	13.9	42.3	29.0	90.6	89.7	62.3	81.7
Udhampur	58.3	7.9	13.9	79.5	79.4	71.9	53.1	47.3
Total	69.2	4.8	31.9	43.0	87.8	79.4	58.2	74.2







	Anganwadi or school	Out of school	IIIVacc	Mothers' Reading		1-2 : g levels		3-5 : g levels
Districts	% Children (Age 3-5) in Anganwadi or school	% Children (Age: 6-14) Out of School	% Children (Age: 6-14) in Private school	% mothers who CAN READ	% Children (Std 1-2) who CAN read letters, words or more	% Children (Std 1-2) who CAN recognize numbers or more		% Children (Std 3-5) who CAN do subtraction or more
Garhwa	65.3	12.4	7.3	16.7	70.1	62.5	64.7	65.4
Palamau	24.3	11.6	4.8	27.1	68.8	60.0	63.8	77.5
Chatra	69.5	5.8	4.3	54.3	55.5	37.3	56.9	55.4
Hazaribagh	84.9	3.5	20.7	34.0	79.5	65.4	76.1	72.8
Kodarma	87.2	12.1	13.7	35.8	90.4	77.5	78.2	80.4
Giridih	79.2	7.3	17.9	80.3	70.8	59.8	73.1	68.5
Deoghar	76.6	9.0	5.3	33.5	59.7	40.3	66.2	62.3
Godda	71.8	9.4	8.1	35.8	67.1	52.7	63.7	65.9
Sahebganj	63.6	10.9	7.8	29.3	66.7	53.2	66.0	66.2
Pakaur	64.3	20.3	6.6	41.0	80.7	68.6	73.5	78.1
Dumka	79.6	7.6	2.7	34.4	73.0	53.8	68.6	84.1
Dhanbad	80.8	4.3	27.2	50.9	73.4	63.5	77.5	80.2
Bokaro	83.5	3.5	8.8	27.1	61.8	47.3	63.4	63.4
Ranchi	68.8	11.9	15.5	36.2	78.7	63.4	64.4	67.8
Lohardaga	82.4	8.6	11.2	31.3	76.7	71.3	69.1	66.1
Gumla	83.3	10.8	11.5	42.6	71.4	61.9	82.2	78.7
Pachim Singhbhum	88.4	9.0	7.8	27.9	90.6	86.1	86.6	83.6
Purbi Singhbhum	81.8	10.0	8.2	39.3	68.1	48.9	56.5	59.5
Latehar	77.1	8.9	11.1	24.0	72.7	48.7	75.7	72.3
Jamtara	76.0	7.8	3.7	30.9	72.7	58.3	39.0	58.2
Sindega	84.8	5.8	24.5	42.9	73.8	53.9	71.2	56.5
Saraikela (Jamshedpur)	70.3	11.3	6.3	64.4	83.3	72.0	74.2	76.9
Total	73.9	8.9	11.3	35.9	71.8	58.5	68.9	70.5



	Anganwadi or school	Out of school		Mothers' Reading	Std : Learnin			3-5 : g levels
Districts	% Children (Age 3-5) in Anganwadi or school	% Children (Age: 6-14) Out of School	% Children (Age: 6-14) in Private school		% Children (Std 1-2) who CAN read letters, words or more	% Children (Std 1-2) who CAN recognize numbers or more	` '	% Children (Std 3-5) who CAN do subtraction or more
Belgaum	93.9	3.1	18.5	52.7	83.7	73.0	71.1	46.7
Bagalkot	94.4	7.1	13.6	31.8	65.6	45.4	38.7	29.8
Bijapur	98.4	8.6	6.4	28.3	63.6	49.7	54.5	47.7
Gulbarga	67.6	18.0	6.6	19.6	73.1	59.9	44.4	32.6
Bidar	90.1	2.2	22.8	44.9	74.6	71.7	49.4	41.3
Raichur	64.9	15.5	4.0	20.2	48.8	36.3	47.4	44.2
Koppal	88.9	9.8	10.9	21.8	66.3	57.8	48.8	42.6
Gadag	89.6	7.7	8.5	39.1	66.9	39.4	35.4	22.3
Dharwad	90.2	2.6	9.7	41.9	59.3	42.4	44.4	19.3
Uttara Kannada	88.8	1.8	2.8	52.8	97.0	79.9	59.1	62.5
Haveri	92.8	2.8	8.3	43.4	71.3	60.1	54.2	38.1
Bellary	86.8	6.9	12.4	25.4	67.3	48.5	45.5	36.5
Chitradurga	85.5	2.6	9.1	44.7	94.2	76.6	51.9	52.7
Davanagere	86.8	4.1	22.7	39.5	79.2	59.7	56.7	34.4
Shimoga	74.6	2.2	16.3	51.0	94.8	85.9	68.9	63.4
Udupi	88.1	0.5	39.6	73.0	92.2	87.5	89.2	81.5
Chickmagalur	90.8	2.8	21.6	62.6	92.1	91.4	61.6	55.3
Tumkur	88.6	0.9	15.3	45.7	86.1	62.3	60.6	39.4
Kolar	98.0	1.0	19.8	49.3	78.2	36.4	54.5	38.3
Bangalore	84.7	2.0	42.0	53.7	71.0	64.1	57.6	57.1
Bangalore Rural	91.6	2.6	19.8	51.6	79.8	75.3	60.2	55.5
Mandya	85.5	1.2	15.6	49.8	91.8	68.0	42.0	48.2
Hassan	90.8	1.7	20.4	55.9	91.7	76.0	59.1	62.5
Dakshina Kannada	90.8	0.9	37.6	80.5	93.4	81.6	82.0	59.2
Kodagu	96.3	1.4	21.8	66.7	97.2	90.1	80.5	59.8
Mysore	84.5	1.4	22.2	43.5	83.7	59.7	54.4	52.5
Chamaraj Nagar	95.9	1.3	12.5	36.6	84.5	70.5	52.6	37.5
Total	87.0	4.9	16.0	44.5	78.4	63.5	56.1	45.9



	Anganwadi or school	Out of school	·····	Mothers' Reading	Std : Learnin			3-5 : g levels
Districts	% Children (Age 3-5) in Anganwadi or school	% Children (Age: 6-14) Out of School	% Children (Age: 6-14) in Private school		% Children (Std 1-2) who CAN read letters, words or more	% Children (Std 1-2) who CAN recognize numbers or more	` ,	% Children (Std 3-5) who CAN do subtraction or more
Kasargod	91.0	0.6	35.4	88.6	98.8	86.0	82.8	84.1
Kannur	77.9	0.2	46.0	96.7	97.6	92.8	88.5	83.8
Wayanad	76.4	0.9	40.3	96.4	98.1	96.7	90.5	85.3
Kozhikode (Calicut)	89.6	0.0	52.3	96.7	98.7	93.2	85.7	84.7
Malappuram	76.0	0.2	36.6	92.2	98.4	83.3	85.8	80.3
Palakkad	86.5	0.9	35.7	90.3	95.0	86.0	78.2	77.6
Thrissur	90.6	0.3	39.9	98.3	98.1	90.7	90.8	85.9
Ernakulam	98.5	0.8	63.6	97.6	99.3	85.4	86.1	74.9
Idukki	92.4	0.3	58.1	96.5	99.3	94.4	85.6	87.0
Kottayam	91.9	0.1	71.0	98.5	100.0	94.4	88.8	88.8
Alappuzha	94.2	0.1	53.6	98.3	99.2	91.8	88.2	86.6
Pathanamthitta	88.0	0.0	58.3	94.7	98.5	93.3	85.4	80.7
Kollam	94.1	0.4	46.4	96.1	100.0	99.0	79.5	82.0
Thiruvananthapuram	92.2	0.7	32.7	93.1	98.7	98.5	81.6	81.4
Total	87.9	0.4	46.8	95.3	98.6	91.2	85.4	82.7







	Anganwadi or school	Out of school		Mothers' Reading	Std : Learnin			3-5 : g levels
Districts	% Children (Age 3-5) in Anganwadi or school	% Children (Age: 6-14) Out of School	% Children (Age: 6-14) in Private school		% Children (Std 1-2) who CAN read letters, words or more	% Children (Std 1-2) who CAN recognize numbers or more		% Children (Std 3-5) who CAN do subtraction or more
Sheopur	98.4	7.9	8.2	12.0	65.8	56.1	41.5	51.8
Morena	94.8	0.2	10.3	39.8	85.3	82.4	96.6	98.1
Bhind	98.2	0.2	7.2	26.3	92.8	92.3	82.2	86.9
Gwalior	94.9	0.1	6.8	45.4	83.2	82.4	65.3	85.4
Datia	93.0	1.0	6.8	39.5	88.2	90.4	95.2	96.4
Shivpuri	99.3	1.6	4.1	27.6	82.8	77.5	74.0	77.5
Guna	88.9	1.8	27.6	72.3	70.9	66.2	58.3	52.2
Tikamgarh	56.0	5.8	8.0	16.7	69.4	60.3	49.4	55.3
Chhatarpur	68.5	6.4	5.4	21.0	66.8	49.5	65.8	64.6
Panna	46.5	2.3	12.3	34.6	68.6	65.8	60.7	73.4
Sagar	93.0	2.8	6.9	36.3	80.0	70.0	62.9	78.1
Damoh	76.6	4.8	6.4	26.6	87.6	85.6	60.3	71.2
Satna	50.5	4.8	17.7	37.0	81.4	76.2	63.0	63.2
Rewa	60.7	5.4	17.5	36.3	91.6	77.7	63.0	60.1
Umaria	54.4	3.5	12.5	31.4	89.0	62.7	77.3	76.1
Shahdol	82.0	5.7	9.6	28.0	74.3	53.5	57.2	63.7
Sidhi	60.5	10.7	9.7	26.8	84.3	77.8	63.8	70.6
Neemach	78.2	3.7	19.8	44.6	93.1	82.3	71.0	56.9
Mandsaur	94.9	0.1	13.4	54.2	93.6	92.7	89.6	88.8
Ratlam	91.7	4.4	14.6	36.3	89.7	85.4	79.0	83.0
Ujjain	78.6	3.6	27.9	32.0	100.0	100.0	92.2	90.4
Shajapur	80.6	3.1	19.3	43.1	81.1	63.3	68.1	66.2
Dewas	68.0	4.4	29.8	41.4	83.8	79.6	80.1	88.7
Jhabua	61.9	9.0	11.5	34.1	90.7	85.3	88.2	87.6
Dhar	72.2	9.9	16.7	50.2	97.9	96.6	91.2	94.3
Indore	73.3	3.9	19.2	34.2	95.4	93.6	92.1	90.4
West Nimar	83.7	7.8	7.8	39.6	96.7	95.8	89.9	95.8
Barwani	97.2	5.9	6.9	43.7	99.0	98.3	85.1	90.4
East Nimar	90.6	1.5	13.8	60.3	98.7	98.2	96.8	91.7
Rajgarh	100.0	0.7	0.2	22.5	89.2	88.9	92.9	93.5
Vidisha	91.9	2.4	10.3	29.9	94.5	89.8	93.1	92.2
Bhopal	94.4	2.0	3.7	39.6	92.4	93.5	94.6	98.0
Sehore	73.6	2.8	22.1	59.4	90.7	86.2	90.8	85.8
Raisen	85.5	3.5	9.3	44.9	94.8	90.0	75.9	74.9
Betul	93.9	0.0	1.4	56.2	87.6	86.8	99.4	99.4
Harda	89.1	3.4	9.4	33.6	90.6	89.5	80.8	84.0
Hoshangabad	88.6	1.3	8.0	44.8	96.3	95.9	83.5	87.2
Katni	86.3	3.3	10.8	31.8	91.8	91.4	85.1	89.1
Jabalpur	65.5	5.5	9.7	47.3	83.2	66.5	84.8	81.8
Narsimhapur	73.5	2.0	14.6	58.3	92.1	88.9	78.0	84.3
Dindori	96.9	1.0	5.6	35.9	84.3	78.5	85.5	86.8
Mandla	99.3	0.6	3.6	18.7	84.2	78.6	97.3	96.1
Chhindwara	92.8	4.7	9.2	44.0	92.5	87.4	92.7	84.3
Seoni	92.4	2.5	4.8	52.9	90.1	89.4	92.2	92.5
Balaghat	99.1	1.4	25.9	59.2	94.7	81.4	85.2	79.6
Total	81.5	3.9	11.5	38.9	87.6	82.2	79.2	81.4



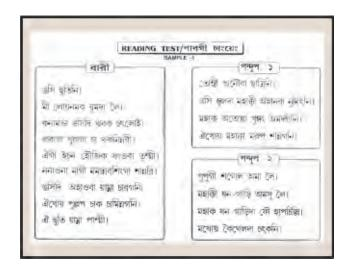



		school		Mothers' Reading	Std 1 Learnin			3-5 : ig levels
Districts	% Children (Age 3-5) in Anganwadi or school	% Children (Age: 6-14) Out of School	% Children (Age: 6-14) in Private school		% Children (Std 1-2) who CAN read letters, words or more	% Children (Std 1-2) who CAN recognize numbers or more	•	% c) Children (Std 3-5) who CAN do subtraction or more
Nandurbar	84.7	13.2	15.9	32.8	74.0	57.7	44.0	36.8
Dhule	77.6	5.1	17.5	55.6	81.8	65.5	60.3	43.3
Jalgaon	97.4	4.3	10.3	67.3	95.9	84.4	86.6	72.5
Buldana	86.8	8.3	15.1	60.8	84.2	65.5	83.2	72.9
Akola	96.9	1.3	20.9	77.2	81.7	57.1	71.2	50.8
Washim	92.2	8.0	28.4	73.7	77.8	49.1	85.4	63.8
Amravati	93.4	2.2	32.1	77.3	75.4	54.2	67.7	48.4
Wardha	94.8	1.7	21.3	81.1	90.8	59.5	78.9	69.3
Nagpur	91.9	2.3	28.9	70.8	87.7	72.9	70.7	63.0
Bhandara	95.8	1.3	24.1	74.1	93.9	87.9	81.6	77.3
Gondia	99.5	0.3	29.3	67.0	90.1	75.7	78.4	52.5
Gadchiroli	88.0	3.6	18.4	41.5	79.7	68.4	76.0	69.2
Chandrapur	96.9	1.6	16.7	61.1	82.4	66.2	73.3	68.3
Yavatmal	92.4	4.1	17.6	52.1	80.8	60.6	72.7	62.2
Nanded	96.7	2.5	22.2	47.6	99.6	97.8	88.9	82.4
Hingoli	91.9	2.9	19.2	48.7	82.1	68.7	72.7	43.0
Parbhani	95.6	6.3	22.7	47.8	87.3	75.1	73.2	63.4
Jalna	95.8	6.4	18.6	34.6	77.2	56.4	82.9	77.8
Aurangabad	90.3	4.7	17.6	55.6	86.8	68.7	76.2	58.0
Nashik	92.0	5.6	25.0	53.9	77.6	54.8	76.2	59.0
Thane	94.0	13.8	13.9	38.2	88.8	68.0	70.6	61.1
Raigad	88.8	1.0	27.9	80.3	91.7	82.9	87.9	84.0
Pune	87.6	2.9	15.3	68.2	84.7	63.6	81.3	70.3
Ahmednagar	94.5	1.5	11.9	69.0	98.1	88.7	83.7	90.9
Beed	95.4	3.8	27.2	52.7	100.0	94.6	83.4	73.1
Latur	91.5	3.0	30.0	50.8	84.5	70.9	76.9	72.3
Osmanabad	95.1	0.7	23.0	63.9	99.6	96.4	91.0	86.9
Solapur	93.5	3.1	22.8	57.1	82.9	76.1	74.0	65.1
Satara	97.4	1.2	10.8	76.3	99.0	95.2	90.8	89.4
Ratnagiri	79.8	2.2	1.1	62.6	74.6	61.0	88.3	80.5
Sindhudurg	94.9	0.8	6.9	85.6	95.0	89.1	91.2	83.8
Kolhapur	83.8	3.4	8.4	62.2	90.5	72.6	81.2	69.0
Sangli	87.5	1.8	13.1	74.8	91.5	80.3	84.4	78.7
Total	92.2	3.8	18.3	61.5	87.6	73.6	79.6	70.4





	Anganwadi or school	Out of school	·····	Mothers' Reading		1-2 : g levels		3-5 : g levels	
Districts	% Children (Age 3-5) in Anganwadi or school	% Children (Age: 6-14) Out of School	% Children (Age: 6-14) in Private school	% mothers who CAN READ	% Children (Std 1-2) who CAN read letters, words or more	1-2) who	,	% Children (Std 3-5) who CAN do subtraction or more	
Senapati		Data for this district is incomplete							
Tamenglong	86.2	2.6	31.5	46.5	48.0	48.7	42.4	66.5	
Churachandpur	60.2	4.9	83.6	70.9	77.5	73.0	82.6	81.5	
Bishnupur	78.1	2.7	66.4	81.3	95.4	76.8	76.6	93.3	
Thoubal	56.0	6.5	51.9	55.8	67.8	62.4	38.5	70.0	
Imphal West	93.5	2.2	62.3	77.3	99.3	98.6	59.2	90.4	
Imphal East	89.1	7.7	53.5	58.6	92.9	90.9	71.1	84.8	
Chandel	Data for this district is incomplete								
Total	79.7	5.6	58.7	66.4	83.8	80.4	65.8	83.2	










	Anganwadi or school	Out of school	·····	Mothers' Reading	Std : Learnin			3-5 : g levels
Districts	% Children (Age 3-5) in Anganwadi or school	% Children (Age: 6-14) Out of School	% Children (Age: 6-14) in Private school	mothers who	% Children (Std 1-2) who CAN read letters, words or more	% Children (Std 1-2) who CAN recognize numbers or more	Level 1 (Std 1) text	% Children (Std 3-5) who CAN do subtraction or more
West Garo Hills	74.7	10.2	29.4	73.9	98.9	98.1	73.3	67.3
East Garo Hills	68.6	5.4	17.0	74.1	82.9	73.4	70.0	84.9
South Garo Hills	76.1	2.1	21.0	77.6	96.0	96.0	90.8	85.9
East Khasi Hills	78.2	4.7	70.7	72.7	95.2	94.3	95.9	95.8
Jaintia Hills	Data for this district is incomplete							
Total	74.3	6.9	42.7	71.6	95.4	93.9	84.9	85.6





	Anganwadi or school	Out of school	·····	Mothers' Reading		1-2 : g levels		3-5 : ig levels
Districts	% Children (Age 3-5) in Anganwadi or school	% Children (Age: 6-14) Out of School	% Children (Age: 6-14) in Private school	mothers who	% Children (Std 1-2) who CAN read letters, words or more	1-2) who	% Children (Std 3-5) who CAN read Level 1 (Std 1) text or more	(Std 3-5) who CAN
Mamit	89.1	6.0	22.6	72.7	99.3	97.8	90.8	99.2
Kolasib	95.9	1.6	33.3	86.7	68.4	67.0	73.8	76.0
Aizawl	72.4	0.5	38.2	93.6	80.2	81.1	86.3	85.2
Champhai	94.5	2.0	19.6	81.0	89.7	80.5	94.2	95.7
Lunglei	87.8	6.2	14.7	68.7	92.3	86.6	93.5	95.8
Lawngtlai	69.5	5.7	24.2	81.5	84.9	81.8	100.0	100.0
Saiha	Data for this district is incomplete							
Total	83.8	3.7	23.2	80.5	88.0	84.6	91.7	93.1

Sample 1 : HIGHER LEVEL COMPREHENSION FOR FLUENT READERS

Sikul chawh a lo tawp a: Sangtei tan chuan vawiin ni chu a sikul luh leh ni a lo ni ta reng mai. Sikul luh chu a phur hle a, a thiante nena hlim taka inhmuhkhawm a chak. A thian kawm ngeih ber Kimi chu chawlh chhungin a pi-te khuan a zin avangin Sangtei nen rei tak an inhmu lo a, thil inhrilb tur pawh an ngah hle a. Naupang lo lut thar an pawlah an awm nual a. Mi thar an nih avangin mi tumah hriat an la nei lo a, Sangtei leh Kimi chuan heng lo lut tharte hi lo kawmtlangnel an tum a.


An zirtirtu chuan zirlaibu thar a sem a, naupang awm zat chu a chhiar hmasa ta a. An vaiin mi 42 an ni a. Zirlaibu sem chhuab tur chu a chhiar leh a. Zirlaibu chi hrang hrangte chu - tawng zirna te, chhiarkawp bu te, kan chenna ram zirna bu te a ni a. Zirlaibute chu a mawiin a thar rim a nam thar thar a. Zirlaibu thar dawn chu nuam an ti hlawm khawp a. An hmingte an ziak ta sap sap a. Sikul luh tan ni chu nuam an ti tlang hle a. Sangtei chuan nitinin hetianga hun nuam hi ni reng mai se a duh a ni.

- Q1. Chawlh chhung khan Kimi kha khawnge a zin?
- Q2. Sangtei leh Kimi khan enge tih an tum kha?
- Q3. Tawng zirna zirlaibu 42 zirtirtu chuan a la chhuak a, hmeichheho a pe hmasa a. Hmeichhia 25 an ni a, zirlaibu engzatnge mipaho tan la bang?
- Q4. Zirlaibu 126 chu bawm lianpuiah a awm a. Tawng zirna zirlaibu, chhiarkawp zirlaibu leh kan chenna ram zirlaibu te chu a inzat vekin a awm ta a. Zirtirtu chuan zirlaibute chu hmun thumah a rem a. Hmun khatah lehkhabu engzatnge awm le?





	Anganwadi or school	Out of school	·····	Mothers' Reading		1-2 : g levels		3-5 : g levels
Districts	% Children (Age 3-5) in Anganwadi or school	% Children (Age: 6-14) Out of School	% Children (Age: 6-14) in Private school		% Children (Std 1-2) who CAN read letters, words or more	% Children (Std 1-2) who CAN recognize numbers or more		% Children (Std 3-5) who CAN do subtraction or more
Mokokchung	73.5	1.7	54.8	94.6	97.7	97.7	70.2	50.4
Zunheboto	100	0.7	74.1	91.3	98.7	98.6	90.0	93.1
Wokha	89.5	4.7	32.4	68.2	91.9	91.7	67.9	82.5
Dimapur	87.9	1.3	52.4	66.3	100.0	94.9	88.5	91.4
Phek	79.3	15.5	28.2	41.4	95.8	90.2	27.3	70.7
Peren	99.1	0.7	65.5	49.0	98.8	98.8	88.6	84.7
Longleng			Data	for this dist	trict is incomp	lete		
Kiphire	91.7	1.8	45.7	71.0	92.1	91.8	61.4	67.2
Tuensang	50.4	5.9	33.8	40.2	94.8	83.2	59.7	59.9
Kohima	85.2	3.3	60.8	57.1	100.0	98.0	84.2	87.6
Total	79.7	5.0	48.7	58.8	96.9	92.9	65.5	73.5





	Anganwadi or school	Out of school		Mothers' Reading				3-5 : g levels
Districts	% Children (Age 3-5) in Anganwadi or school	% Children (Age: 6-14) Out of School	% Children (Age: 6-14) in Private school		% Children (Std 1-2) who CAN read letters, words or more	% Children (Std 1-2) who CAN recognize numbers or more		% Children (Std 3-5) who CAN do subtraction or more
Baragarh	82.5	6.0	4.4	45.0	80.6	60.7	67.0	61.9
Jharsuguda	88.2	2.7	4.4	45.7	58.3	44.8	46.9	35.2
Sambalpur	86.1	6.8	3.0	47.5	77.9	56.8	63.0	66.9
Deogarh	75.3	6.5	1.5	63.3	71.4	64.3	56.8	62.8
Sundargarh	85.0	9.1	12.9	42.9	76.4	67.3	69.5	62.3
Kendujhar	77.5	5.4	8.4	40.4	65.0	59.5	73.9	77.6
Mayurbhanj	78.2	15.6	2.6	52.1	65.1	61.3	82.1	75.5
Baleshwar	48.8	8.4	4.1	61.0	94.8	67.3	77.7	65.4
Bhadrak	82.1	0.2	3.3	84.7	84.8	81.1	87.7	83.7
Kendraparha	86.3	2.0	7.4	57.8	82.2	70.4	68.4	67.0
Jagatsinghapur	89.6	4.0	6.3	53.1	86.8	62.8	80.3	59.6
Cuttack	81.1	4.7	5.1	63.5	56.6	40.2	64.2	52.3
Jajapur	73.1	5.4	4.3	71.4	78.5	69.1	78.1	85.5
Dhenkanal	71.2	9.5	5.2	51.1	60.7	46.3	44.6	42.4
Anugul	71.0	7.7	0.9	42.6	81.0	77.6	63.6	58.2
Nayagarh	72.2	4.9	4.2	54.6	83.1	57.1	77.9	68.7
Khordha	94.6	2.8	5.1	59.2	78.6	59.9	78.5	72.7
Puri	89.0	1.5	4.3	66.4	90.5	86.1	62.6	62.1
Ganjam	65.4	11.3	1.4	35.9	63.5	53.8	76.6	72.0
Gajapati	56.4	14.8	5.7	66.7	69.9	56.1	57.7	47.5
Khandhamal	79.9	12.1	3.4	20.0	51.3	36.0	63.2	49.7
Bauda	71.9	8.3	1.6	29.8	49.8	28.6	46.8	35.6
Subarnapur	80.7	6.8	1.5	30.5	55.8	40.3	56.0	41.4
Balangir	56.6	8.2	2.3	37.4	52.2	30.6	49.2	39.1
Nuaparha	54.1	15.2	6.0	18.8	53.0	30.1	46.0	37.7
Kalahandi	71.1	10.8	7.5	37.4	74.5	45.5	62.5	53.4
Rayagarha	47.9	30.3	2.7	17.5	73.0	62.8	51.1	54.1
Nabarangapur	75.6	11.7	2.5	19.4	60.3	51.4	64.0	65.9
Koraput	45.6	27.9	0.9	18.0	83.7	63.6	56.4	59.0
Malkangiri	90.1	22.8	2.3	22.8	75.4	59.9	64.9	63.7
Total	73.1	9.1	4.3	47.3	72.6	58.4	67.9	63.1





	Anganwadi or school	Out of school	Private school	Mothers' Reading	Std 1-2 : Learning levels		Std 3-5 : Learning levels	
Districts	% Children (Age 3-5) in Anganwadi or school	% Children (Age: 6-14) Out of School	% Children (Age: 6-14) in Private school	% mothers who CAN READ	% Children (Std 1-2) who CAN read letters, words or more	% Children (Std 1-2) who CAN recognize numbers or more	% Children (Std 3-5) who CAN read Level 1 (Std 1) text or more	% Children (Std 3-5) who CAN do subtraction or more
Pondicherry	98.6	0.3	23.0	46.7	65.1	51.9	38.9	41.8
Karaikal	97.6	0.4	33.8	76.6	76.9	58.7	52.0	58.9
Total	98.3	0.3	26.2	55.7	68.8	54.0	43.4	47.6







	Anganwadi or school	Out of school	·····	Mothers' Reading	_	1-2 : g levels		3-5 : ig levels
Districts	% Children (Age 3-5) in Anganwadi or school	% Children (Age: 6-14) Out of School	% Children (Age: 6-14) in Private school	% mothers who CAN READ	% Children (Std 1-2) who CAN read letters, words or more	% Children (Std 1-2) who CAN recognize numbers or more		% Children (Std 3-5) who CAN do subtraction or more
Amritsar	77.4	4.5	44.5	55.3	75.2	58.9	57.4	56.6
Bathinda	74.6	6.1	38.1	45.7	82.2	61.2	77.1	68.1
Faridkot	75.3	4.0	41.5	62.6	83.3	75.2	72.3	73.6
Fatehgarh Sahib	86.1	2.0	48.8	79.5	92.8	70.3	77.1	71.8
Firozpur	71.7	6.6	27.8	37.6	77.5	56.6	54.6	56.2
Gurdaspur	75.5	2.0	48.1	69.1	84.3	70.3	60.6	64.5
Hoshiarpur	94.4	0.9	33.7	89.1	99.2	98.4	86.9	93.1
Jalandhar	83.2	1.7	35.7	71.0	93.6	67.9	60.8	61.9
Kapurthala	92.6	2.0	45.8	64.2	78.0	60.0	53.0	55.8
Ludhiana	74.6	3.6	34.3	71.4	84.6	53.9	73.1	58.1
Mansa	64.2	4.1	29.9	44.6	65.4	50.7	57.9	69.0
Moga	84.9	2.2	45.7	69.7	89.1	62.8	71.0	64.5
Muktsar	64.5	6.4	30.7	53.7	91.3	78.1	81.5	80.2
Nawanshahr	76.5	0.8	37.6	69.9	88.1	75.5	65.8	69.0
Sangrur	77.5	2.0	57.1	60.0	87.5	70.8	71.4	72.4
SAS Nagar	81.2	1.2	50.9	77.7	94.7	71.7	64.4	72.5
Patiala	74.7	3.1	49.3	53.2	82.0	57.8	64.5	51.1
Rupnagar	83.3	0.9	43.7	77.9	86.5	64.7	72.3	74.6
Total	77.6	3.2	41.5	63.4	84.1	65.7	66.3	65.2







	Anganwadi or school	Out of school		Mothers' Reading				3-5 : g levels
Districts	% Children (Age 3-5) in Anganwadi or school	% Children (Age: 6-14) Out of School	% Children (Age: 6-14) in Private school		% Children (Std 1-2) who CAN read letters, words or more	% Children (Std 1-2) who CAN recognize numbers or more		% Children (Std 3-5) who CAN do subtraction or more
Ajmer	57.9	18.8	17.6	54.0	68.4	55.2	62.7	64.0
Alwar	58.7	6.8	37.0	95.2	43.9	38.6	62.4	59.0
Banswara	67.9	23.8	14.8	68.3	42.7	38.7	47.7	51.3
Baran	89.8	6.2	25.9	80.0	67.5	65.6	62.2	74.3
Bharatpur	63.1	9.4	42.2	96.8	54.9	45.8	49.1	42.7
Bhilwara	73.0	17.0	8.3	88.1	57.9	55.0	60.8	62.8
Bikaner	57.0	25.6	10.1	25.6	40.7	38.3	70.8	72.2
Bundi	86.1	12.7	22.8	86.2	58.4	57.1	75.9	76.9
Chittaurgarh	78.6	16.1	9.7	91.9	50.6	37.9	60.1	57.4
Churu	66.3	10.4	28.2	73.6	56.4	51.0	67.7	66.5
Dausa	59.1	11.3	32.8	66.3	45.2	24.2	59.3	54.7
Dhaulpur	58.5	17.6	22.0	76.4	57.4	48.0	58.1	59.2
Dungarpur	69.0	11.3	17.8	29.8	50.0	49.4	60.2	63.8
Ganganagar	90.0	7.6	18.8	40.5	38.7	38.7	80.3	85.9
Hanumangarh	89.4	3.8	40.1	74.4	66.8	63.9	94.6	94.9
Jaipur	59.1	5.4	39.1	38.9	38.9	36.8	61.9	63.8
Jaisalmer	82.4	16.8	2.0	28.6	75.9	75.5	79.8	79.3
Jalor	77.4	7.6	13.0	94.6	64.4	55.1	70.9	69.4
Jhalawar	79.8	5.2	29.2	72.7	64.5	59.2	50.0	45.3
Jhunjhunu	75.6	4.6	45.6	93.1	63.1	51.0	73.0	72.1
Jodhpur	63.6	15.1	26.1	33.1	70.2	62.5	69.4	67.5
Karauli	72.4	10.6	35.2	42.3	67.5	59.2	74.0	72.2
Kota	77.4	9.5	27.0	53.4	67.8	59.5	49.6	50.7
Nagaur	65.9	8.7	27.6	96.6	65.3	62.4	60.6	61.4
Pali	72.8	12.4	14.0	69.6	77.8	72.2	67.5	69.9
Rajsamand	65.8	7.0	7.1	35.1	48.3	46.4	54.7	56.1
Sawai Madhopur	75.8	12.9	24.6	43.7	62.9	56.6	62.5	63.8
Sikar	55.3	6.3	42.0	36.2	43.4	40.3	53.8	57.2
Sirohi	84.7	8.3	8.4	20.5	60.7	36.7	69.4	63.7
Tonk	69.9	10.5	28.2	59.4	67.7	54.1	58.8	58.4
Udaipur	74.1	13.5	8.7	86.9	35.0	25.7	41.0	42.1
Total	69.6	10.8	25.2	58.5	54.4	47.8	63.0	63.0





	Anganwadi or school	Out of school	·····	Mothers' Reading				3-5 : g levels
Districts	% Children (Age 3-5) in Anganwadi or school	% Children (Age: 6-14) Out of School	% Children (Age: 6-14) in Private school		% Children (Std 1-2) who CAN read letters, words or more	% Children (Std 1-2) who CAN recognize numbers or more		% Children (Std 3-5) who CAN do subtraction or more
Thiruvallur	91.7	0.6	16.8	36.2	63.5	47.4	39.7	51.4
Kancheepuram	85.3	1.0	22.9	44.1	54.9	38.2	44.8	37.4
Vellore	88.8	3.9	14.4	45.0	62.9	49.7	43.1	37.7
Dharmapuri	87.8	4.0	8.0	36.4	51.2	31.1	45.6	40.9
Tiruvannamalai	96.5	2.5	12.2	40.5	74.0	52.4	55.2	26.6
Viluppuram	93.3	3.9	12.8	32.3	56.0	42.7	37.6	38.7
Salem	84.6	1.4	14.7	53.2	61.3	58.5	47.4	58.3
Namakkal	78.2	1.2	22.4	58.5	75.7	74.8	51.1	54.6
Erode	89.0	1.5	12.0	45.0	63.6	40.5	44.3	37.8
The Nilgiris	89.6	0.4	45.1	75.4	43.2	42.4	35.4	42.2
Coimbatore	78.0	1.5	27.4	59.3	57.4	49.6	52.7	53.9
Dindigul	87.9	2.6	27.6	48.9	39.8	31.5	49.0	47.4
Karur	93.4	1.8	11.3	48.4	85.7	69.1	50.4	59.4
Tiruchirappalli	75.4	0.3	23.9	55.2	62.9	43.5	49.5	44.9
Perambalur	83.2	1.1	14.6	48.2	56.6	28.7	34.8	64.8
Ariyalur	92.8	0.1	12.5	41.0	61.7	36.2	59.3	77.2
Cuddalore	92.7	2.0	18.2	46.3	71.9	18.1	56.7	67.4
Nagapattinam	86.3	1.4	20.5	54.7	64.3	25.7	31.3	59.0
Tiruvarur	92.0	1.1	10.6	58.2	60.7	30.4	49.6	70.4
Thanjavur	86.8	2.9	12.4	52.6	58.9	21.1	45.0	73.3
Pudukkottai	100.0	1.9	9.4	50.4	54.6	22.4	39.6	38.9
Sivaganga	93.3	0.4	13.0	47.8	57.9	51.6	78.5	73.3
Madurai	99.3	1.7	24.6	47.7	54.8	29.4	30.7	63.5
Theni	100.0	1.4	39.5	45.6	77.3	40.2	56.0	50.5
Virudhunagar	100.0	2.9	33.4	46.4	82.0	32.8	53.7	85.0
Ramanathapuram	100.0	1.5	18.5	48.0	57.8	28.2	38.0	57.8
Thoothukudi	98.4	2.3	35.9	60.4	62.6	33.2	48.4	70.0
Tirunelveli	99.5	2.0	40.1	55.3	78.0	47.3	47.4	67.4
Kanyakumari	100.0	0.5	40.2	84.9	73.7	48.3	57.9	65.0
Total	90.9	2.1	19.5	48.3	63.1	38.9	46.4	53.0




	Anganwadi or school	Out of school	Private school	Mothers' Std 1-2: Reading Learning levels		Std 3-5 : Learning levels		
Districts	% Children (Age 3-5) in Anganwadi or school	% Children (Age: 6-14) Out of School	% Children (Age: 6-14) in Private school	% mothers who CAN READ	% Children (Std 1-2) who CAN read letters, words or more	% Children (Std 1-2) who CAN recognize numbers or more	% Children (Std 3-5) who CAN read Level 1 (Std 1) text or more	% Children (Std 3-5) who CAN do subtraction or more
Dhalai	62.8	1.9	5.5	76.0	95.4	79.7	71.7	66.2
North Tripura	82.1	6.7	5.2	78.0	95.5	78.1	74.2	79.8
Total	74.4	5.2	5.3	77.3	95.5	78.5	73.3	75.1







	Anganwadi or school	Out of school	Private school	Mothers' Reading		1-2 : g levels		3-5 : g levels
Districts	% Children (Age 3-5) in Anganwadi or school	% Children (Age: 6-14) Out of School	% Children (Age: 6-14) in Private school		% Children (Std 1-2) who CAN read letters, words or more	1-2) who		% Children (Std 3-5) who CAN do subtraction or more
Uttarkashi	78.5	1.2	27.3	47.6	70.0	40.5	67.7	53.9
Chamoli	88.3	1.3	10.5	71.6	84.6	76.9	85.2	87.2
Rudraprayag	92.8	0.1	12.9	81.7	97.4	69.6	79.7	83.3
Tehri Garhwal	81.9	0.3	22.7	52.9	82.9	68.5	66.3	63.1
Dehradun	49.1	4.2	29.8	66.5	89.4	81.7	84.1	87.3
Pauri Garhwal			Data	for this dis	trict is incomp	lete		
Pithoragarh	90.4	0.4	19.0	79.6	93.1	93.0	94.8	91.7
Bageshwar	77.3	2.9	8.5	74.6	96.3	80.4	87.8	80.4
Almora	87.6	0.2	0.3	51.1	93.4	60.4	64.3	64.3
Champawat	84.2	1.9	6.8	61.5	95.9	81.1	93.8	91.9
Nainital	91.6	0.7	22.7	85.2	93.4	79.5	72.9	77.8
Udham Singh Nagar	26.1	6.7	26.6	37.5	82.0	73.7	76.8	83.1
Haridwar	81.3	3.8	33.5	33.4	83.9	73.3	61.8	54.8
Total	71.6	2.4	21.0	61.4	87.4	74.3	75.9	74.9







	Anganwadi or school	Out of school		Mothers' Reading				3-5 : g levels
Districts	% Children (Age 3-5) in Anganwadi or school	% Children (Age: 6-14) Out of School	% Children (Age: 6-14) in Private school		% Children (Std 1-2) who CAN read letters, words or more	% Children (Std 1-2) who CAN recognize numbers or more		% Children (Std 3-5) who CAN do subtraction or more
Saharanpur	83.3	4.7	41.0	30.2	59.5	45.5	58.8	51.7
Muzaffarnagar	60.7	10.9	42.7	37.2	71.1	64.8	63.4	68.1
Bijnor	77.2	10.5	40.9	37.7	77.4	68.1	69.5	60.1
Moradabad	54.0	11.0	38.4	19.9	69.7	52.9	62.1	55.4
Rampur	54.5	10.2	35.0	16.1	83.0	59.6	77.4	55.0
Jyotiba Phule Nagar	80.7	6.2	50.2	20.0	34.3	29.3	51.1	46.5
Meerut	77.9	3.2	36.8	47.6	72.5	47.7	51.6	46.1
Baghpat	73.0	4.2	49.2	54.3	81.5	62.3	81.0	79.5
Ghaziabad	60.1	8.0	43.7	51.7	77.6	57.4	67.6	66.4
Gautam Buddha Nagar	54.4	1.9	44.4	49.6	82.3	47.9	83.2	63.2
Bulandshahar	65.8	6.2	44.3	37.9	77.8	58.2	62.3	61.2
Aligarh	57.3	9.2	17.4	34.4	39.7	21.6	18.9	23.9
Hathras	63.7	5.7	37.3	35.0	61.7	44.4	45.4	41.2
Mathura	70.1	6.4	28.6	20.2	57.1	42.8	47.3	40.0
Agra	83.3	3.8	41.6	31.8	56.5	37.3	45.3	43.4
Firozabad	80.6	1.3	53.0	49.1	61.4	49.8	56.1	61.4
Etah	52.7	2.9	35.3	61.6	35.6	25.3	38.2	39.3
Mainpuri	55.5	1.8	43.8	73.1	68.3	63.4	81.3	65.5
Budaun	28.7	15.3	15.6	13.3	50.2	41.4	41.6	39.0
Bareilly	63.1	8.1	27.1	41.1	57.0	43.9	45.4	56.8
Pilibhit	60.4	7.4	22.2	27.9	76.5	63.1	54.0	50.3
Shahjahanpur	78.1	8.3	18.6	27.2	76.1	64.2	62.0	63.1
Kheri	38.8	9.8	18.9	23.2	32.4	24.5	37.8	24.2
Sitapur	68.1	3.6	21.1	28.8	66.1	45.6	34.2	33.0
Hardoi	75.4	4.0	21.5	32.5	59.0	36.6	49.0	40.5
Unnao	87.9	4.4	26.7	35.5	66.4	59.8	35.9	38.8
Lucknow	77.5	4.5	34.3	29.2	66.9	43.4	32.6	29.7
Rae Bareli	56.1	7.0	30.4	20.7	60.8	40.9	39.1	34.3
Farrukhabad	30.5	6.8	19.0	32.1	47.0	43.4	37.4	43.4
Kannauj	53.1	5.3	33.4	48.9	51.0	43.4	36.9	36.9
Etawah	66.0	0.1	34.2	82.8	80.8	80.8	81.2	71.3
Auraiya	75.6	4.5	37.0	49.4	60.1	33.0	31.8	30.6
Kanpur Rural	79.8	2.4	33.5	49.8	78.1	71.1	57.6	64.7

	Anganwadi or school	Out of school		Mothers' Reading	Std 1			3-5 : ig levels
Districts	% Children (Age 3-5) in Anganwadi or school	% Children (Age: 6-14) Out of School	% Children (Age: 6-14) in Private school		% Children (Std 1-2) who CAN read letters, words or more	% Children (Std 1-2) who CAN recognize numbers or more		% c Children (Std 3-5) who CAN do subtraction or more
Jalaun	54.9	1.2	33.0	39.6	75.6	50.5	57.8	48.2
Jhansi	41.6	4.9	22.1	40.0	60.0	48.7	47.4	48.9
Lalitpur	54.8	3.5	12.3	31.2	54.0	43.7	43.8	40.6
Hamirpur	83.8	5.2	29.2	37.7	67.0	51.0	50.6	53.5
Mahoba	64.6	6.3	18.0	31.2	72.9	51.1	56.3	51.4
Banda	47.2	8.0	11.6	23.5	61.2	35.1	54.0	44.0
Chitrakoot	64.6	8.7	18.1	29.6	69.9	50.9	50.3	47.3
Fatehpur	70.3	5.2	27.2	42.4	78.5	50.4	62.7	64.1
Pratapgarh	65.5	2.6	34.4	33.9	58.2	51.1	53.5	52.9
Kaushambi	58.1	4.1	26.8	29.1	69.0	44.4	57.9	57.9
Allahabad	47.3	5.2	23.4	21.9	38.9	35.3	59.4	57.6
Bara Banki	47.9	12.5	29.7	31.8	54.5	39.3	40.7	38.6
Faizabad	68.6	2.5	35.6	41.8	68.9	54.1	54.2	58.0
Ambedkar Nagar	54.7	2.4	22.4	28.9	43.6	29.4	45.8	33.4
Sultanpur	75.7	3.6	25.8	33.5	61.4	52.7	52.1	50.5
Bahraich	43.2	16.5	19.1	19.0	53.8	36.4	44.4	34.0
Shrawasti	55.6	1.0	6.9	11.1	21.9	11.3	23.6	16.1
Balrampur	29.0	11.8	15.6	18.3	50.7	43.5	31.8	33.4
Gonda	37.3	7.2	24.9	32.6	66.0	47.4	59.8	47.7
Siddharth Nagar	65.1	8.3	15.8	21.7	57.0	46.1	47.9	47.2
Basti	59.6	5.1	29.7	21.0	54.0	44.5	57.1	51.1
Sant Kabir Nagar	51.7	6.9	32.5	33.7	58.5	51.0	55.3	50.0
Mahrajganj	55.6	6.4	25.4	13.9	45.2	29.7	51.0	41.4
Gorakhpur	51.9	4.5	36.1	21.2	51.1	35.9	48.0	40.3
Kushinagar	60.1	5.5	27.8	24.3	50.8	27.3	48.0	35.6
Deoria	71.4	3.3	49.5	28.9	46.9	31.2	49.4	43.8
Azamgarh	52.5	2.8	37.3	30.6	37.6	30.0	50.6	46.3
Mau	64.5	2.8	47.5	33.3	68.0	48.6	66.2	51.3
Ballia	52.0	2.2	39.1	37.8	69.7	49.3	71.7	64.9
Jaunpur	64.4	2.0	26.6	31.7	55.5	43.0	56.2	49.8
Ghazipur	70.9	2.7	52.7	39.4	65.1	50.9	61.9	57.4
Chandauli	58.8	4.0	37.7	35.8	69.3	34.8	54.3	43.7
Varanasi	58.5	3.7	31.3	34.0	62.6	37.3	62.4	44.1
Sant Ravidas Nagar	50.0	4.3	31.8	20.0	58.0	46.1	50.2	45.3
Mirzapur	43.6	6.7	20.3	22.6	68.0	43.2	50.8	44.7
Sonbhadra	27.9	14.3	16.0	18.5	53.8	32.9	50.3	40.0
Total	59.6	6.0	30.3	32.1	58.5	43.4	51.4	47.1

84 ASER 2006





	Anganwadi or school	Out of school	Private school	Mothers' Reading		1-2 : g levels		3-5 : g levels
Districts	% Children (Age 3-5) in Anganwadi or school	% Children (Age: 6-14) Out of School	% Children (Age: 6-14) in Private school	% mothers who CAN READ	% Children (Std 1-2) who CAN read letters, words or more	1-2) who		% Children (Std 3-5) who CAN do subtraction or more
Darjiling	68.9	3.9	29.1	66.0	88.4	79.2	76.0	73.3
Jalpaiguri			Data	for this dis	trict is incomp	lete		
Kooch Behar	69.4	8.9	2.5	46.3	78.4	66.5	64.8	73.8
Uttar Dinajpur	55.0	6.8	1.8	39.5	79.2	69.5	76.2	76.1
Malda	80.4	9.4	8.8	37.4	92.6	78.2	74.0	70.5
Murshidabad	95.8	7.4	1.6	47.0	90.9	87.7	80.7	92.3
Birbhum	72.2	6.4	0.4	40.7	91.6	45.0	97.4	80.8
Barddhaman	84.6	10.1	0.2	81.4	94.7	92.4	94.7	95.2
Nadia	84.5	5.7	1.7	64.1	89.7	71.9	69.9	70.4
North 24 Parganas	82.3	6.2	2.7	78.3	87.8	55.4	83.0	83.7
Hoogly	83.1	4.5	5.7	62.2	98.0	83.8	81.7	85.1
Bankura	78.1	8.2	1.0	43.7	77.8	53.4	77.1	72.3
Puruliya	90.5	3.0	1.5	33.0	91.6	49.8	96.1	91.0
Medinipur	78.8	6.0	2.4	68.9	96.6	91.6	87.6	91.2
Howrah	93.2	9.4	1.9	73.0	97.1	90.4	87.6	90.9
South 24 Parganas	72.2	16.7	4.2	55.9	97.0	78.3	73.8	83.9
Total	79.3	7.8	3.5	57.5	90.6	72.1	81.9	82.9

