

# UTTARANCHAL RURAL

All analysis based on data from 13 out of 13 districts

## Enrollment

2	SCHOOL ENROL	LMENT AND O	UT OF SCHOOL CHILI	DREN	
		Children in each different types		% Children out of school	Total
	Govt.	Pvt.	Other (Madarsa + EGS)	Not in school (Never enrolled + drop out)	Total
Age : 7-16 ALL	76.4	18.5	0.8	4.3	100
Age : 7-10 ALL	75.4	22.0	0.8	1.9	100
Age : 7-10 BOYS	73.7	23.9	0.7	1.7	100
Age : 7-10 GIRLS	77.4	19.6	1.0	2.1	100
Age : 11-14 ALL	78.4	17.9	0.7	3.1	100
Age : 11-14 BOYS	76.0	20.4	0.7	2.8	100
Age : 11-14 GIRLS	81.4	14.6	0.6	3.4	100
Age : 15-16 ALL	75.0	11.7	1.0	12.3	100
Age : 15-16 BOYS	75.6	12.2	0.9	11.3	100
Age : 15-16 GIRLS	74.0	11.0	1.2	13.8	100

# Age and Class


			A	GE BY S	STANDA	RD FOR	SCHOO	OL CHIL	DREN				
Std.					% Ch	ildren in	each sta	andard b	y age				
otui	5	6	7	8	9	10	11	12	13	14	15	16	Total
I	33.1	41.7	13.9	7.3	1.3		2.6						100
II	3.4	21.5	33.1	27.2	7.6	5.0	0 2.3						100
III	0.9	3.7	12.1	44.7	19.2	12.2	2.4	2.4 4.7					100
IV	1.1	L	3.1	15.4	29.6	33.5	7.5	5.5		4.	4		100
v		1.5		5.0	5.7	44.5	17.3	16.6	4.9		4.6		100
VI		2.5	5		1.9	13.9	21.6	36.6	14.9	6.2	6.2 2.4		100
VII			2.0			2.8	6.9	35.6	23.8	17.9	8.1	3.0	100
VIII			2.	1			2.0	15.0	25.0	32.3	15.8	7.8	100



# Young Children

IN BALWADI / ANGANWADI OR IN SCHOOL										
% Children in pre-school or school										
	balwadi or Janwadi	I	n scho	going where						
	In balv or anganv	Govt.	Pvt.	Other	Not go anywł	Total				
Age: 3 ALL	53.7		7.2		39.2	100				
Age : 4 ALL	62.3		20.9		16.9	100				
Age : 5 ALL	32.3	26.9	13.0	0.6	27.2	100				
Age : 6 ALL	6.5	63.1	27.0	1.0	2.5	100				

UTTARANCHAL RURAL



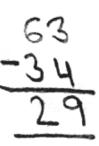
# Learning Level


	Readir	ng:%C	Children	ו who CA	N read		Arithmetic : % Children who CAN					
Std.	Nothing	Letter	Word	Level 1 (Std 1) text	Level 2 (Std 2) text	Total	Std.	Nothing	Recognize numbers	Subtract	Divide	Total
I	19.6	49.5	21.6	3.0	6.3	100	I	38.8	48.6	6.4	6.2	100
II	6.2	27.7	38.3	13.5	14.3	100	II	14.0	52.5	20.6	13.0	100
III	2.1	16.9	23.5	29.9	27.7	100	III	8.0	34.9	31.5	25.7	100
IV	1.1	7.3	12.2	33.6	45.8	100	IV	2.7	19.3	36.9	41.1	100
V	0.6	2.7	6.3	20.0	70.5	100	v	1.7	9.1	25.9	63.3	100
VI	0.3	1.2	2.5	14.9	81.1	100	VI	0.6	5.2	19.3	74.9	100
VII	0.4	1.2	1.5	8.0	89.0	100	VII	0.6	3.0	13.9	82.4	100
VIII	0.1	0.9	0.8	6.1	92.1	100	VIII	0.3	2.2	8.7	88.8	100
Total	4.0	14.3	14.4	16.9	50.5	100	Total	8.6	23.2	21.1	47.0	100


#### Comprehension : % Readers (Level 2) who CAN

	Answer at	Answer both	Solve at least one	Solve both	St
Std.	least one question	questions	word	word problems	1
			problem		I
III	94.0	86.7	88.5	77.4	11
IV	95.2	89.3	89.0	79.5	I
v	98.9	92.3	94.2	83.9	\
VI	98.7	94.1	93.3	85.3	v
VII	98.9	94.9	95.7	87.4	V
VIII	99.0	94.0	97.2	91.2	VI
Total	98.1	92.8	94.0	85.5	То

	g : % Children who N correctly write
Std.	One simple dictated sentence
I	27.4
II	46.2
III	66.6
IV	78.3
v	90.0
VI	95.2
VII	96.9
VIII	97.0
Total	73.6









#### Mothers

## Mothers' Reading Level and Class

Age	% Mothers in each age category	Mothers who have studied upto :	% Readers among these mothers
		No schooling	1.5
Age : 17-25	13.2	Std I	71.5
Age : 26-30	29.9	Std II	68.8
Age : 31-35	21.2	Std III	64.6
Age : 36-45	28.0	Std IV	82.8
Age : 46-55	7.7	Std V and above	97.4
Age : 17-55	100	TOTAL	61.0

मैंने एक लड़का देखा जो बहुत छोटा था। उसके हाथ में छड़ी थी। सर पर लाल टोपी थी।

# **Mothers' Education and Reading Level**

Age	Mothers with no schooling	Mothers with schooling	Total	% Mothers who cannot read Level 1 (Std 1) text	% Mothers who CAN read Level 1 (Std 1) text	Total
Age : 17-25	28.0	72.0	100	26.0	74.0	100
Age : 26-30	32.9	67.1	100	29.2	70.8	100
Age : 31-35	37.3	62.7	100	36.6	63.4	100
Age : 36-45	48.7	51.4	100	47.8	52.2	100
Age : 46-55	73.0	27.0	100	73.1	26.9	100
Age : 17-55	40.6	59.4	100	38.6	61.4	100

## Mothers' Education and Children Out of School

% of ALL children 6-14				% of all BOYS 6-14				% of all GIRLS 6-14			
Mothers' education	In school	Out of school	Total	Mothers' education	In school	Out of school	Total	Mothers' education	In school	Out of school	Total
No schooling	95.8	4.2	100	No schooling	96.0	4.0	100	No schooling	95.6	4.4	100
Schooling	99.0	1.0	100	Schooling	99.1	0.9	100	Schooling	98.9	1.1	100
Total	97.6	2.4	100	Total	97.7	2.3	100	Total	97.4	2.6	100

### **Mothers' Education and Children's Learning**

	Reading : % Children 6-8 year olds in school who CAN read Arithmetic : % Children 6-8 year in school who CAN						ds	
Mothers' education	Nothing	Letters, words or more	Total		Mothers' education	NOT recognize numbers	Recognize numbers or do more	Total
No schooling	12.3	87.7	100		No schooling	24.1	75.9	100
Schooling	4.8	95.2	100		Schooling	13.7	86.3	100
Total	7.9	92.1	100		Total	17.8	82.2	100

**UTTARANCHAL** RURAL



#### **Performance of districts**

	Anganwadi or school	Out of school		Mothers' Reading		1-2 : g levels		3-5 : Ig levels
Districts	% Children (Age 3-5) in Anganwadi or school	% Children (Age: 6-14) Out of School	% Children (Age: 6-14) in <b>Private</b> school	% mothers who CAN READ	% Children (Std 1-2) who CAN read letters, words or more	% Children (Std 1-2) who <b>CAN</b> recognize numbers or more	· · · · ·	% Children (Std 3-5) who <b>CAN</b> do subtraction or more
Uttarkashi	78.5	1.2	27.3	47.6	70.0	40.5	67.7	53.9
Chamoli	88.3	1.3	10.5	71.6	84.6	76.9	85.2	87.2
Rudraprayag	92.8	0.1	12.9	81.7	97.4	69.6	79.7	83.3
Tehri Garhwal	81.9	0.3	22.7	52.9	82.9	68.5	66.3	63.1
Dehradun	49.1	4.2	29.8	66.5	89.4	81.7	84.1	87.3
Pauri Garhwal			Data	for this dis	trict is incomp	lete		
Pithoragarh	90.4	0.4	19.0	79.6	93.1	93.0	94.8	91.7
Bageshwar	77.3	2.9	8.5	74.6	96.3	80.4	87.8	80.4
Almora	87.6	0.2	0.3	51.1	93.4	60.4	64.3	64.3
Champawat	84.2	1.9	6.8	61.5	95.9	81.1	93.8	91.9
Nainital	91.6	0.7	22.7	85.2	93.4	79.5	72.9	77.8
Udham Singh Nagar	26.1	6.7	26.6	37.5	82.0	73.7	76.8	83.1
Haridwar	81.3	3.8	33.5	33.4	83.9	73.3	61.8	54.8
Total	71.6	2.4	21.0	61.4	87.4	74.3	75.9	74.9

हिन्ती 4

and the second spatial for which in the second sec



