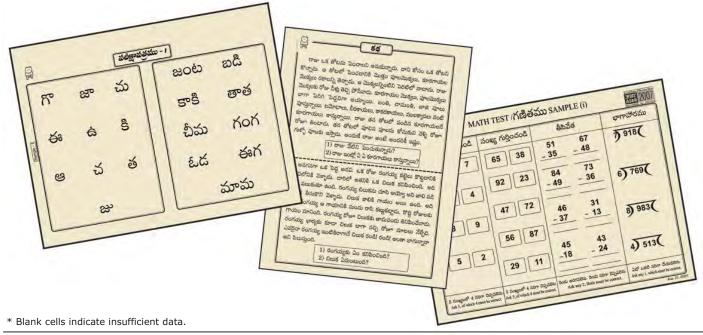
Andhra Pradesh RURAL



Performance of districts

	Pre- school	Out of school	Private school	Std 1-2	2: Learning	levels	Std 3-	5 : Learning	levels
District	% Children (Age 3-4) in Anganwadi or other pre-school	% Children (Age 6-14) Out of school	% Children (Age 6-14) in Private school	% Children (Std 1-2) who CAN READ letters, words or more in OWN LANGUAGE	% Children (Std 1-2) who CAN RECOGNIZE NUMBERS (1-9) or more	% Children (Std 1-2) who CAN READ letters or more in ENGLISH	% Children (Std 3-5) who CAN READ Level 1 (Std 1) text or more in OWN LANGUAGE	% Children (Std 3-5) who CAN SUBTRACT or do more	% Children (Std 3-5) who CAN READ sentences in ENGLISH
Adilabad	61.7	6.2	26.2	75.0	80.2	46.1	59.4	47.1	16.8
Nizamabad	84.3	1.9	27.6	79.9	80.4	52.1	74.6	66.9	18.4
Karimnagar*		1.5	57.1	82.3	81.9	70.8	79.2	55.6	19.9
Medak	83.2	4.1	24.8	75.6	81.3	39.3	65.3	55.1	9.2
Rangareddy	71.9	2.6	36.4	76.3	88.7	63.4	55.9	53.4	20.2
Mahbubnagar	66.4	5.7	25.3	72.1	78.7	46.4	70.3	55.3	20.7
Nalgonda*		3.1	27.6	80.7	83.5	53.3	72.3	61.4	16.0
Warangal*		3.1	46.6	81.0	83.9	71.7	62.8	62.0	30.1
Khammam	75.9	4.7	28.7	84.4	84.4	62.2	70.5	53.3	11.0
Srikakulam	70.0	3.2	18.1	81.9	84.6	57.4	81.9	78.4	24.1
Vizianagaram	92.9	4.7	19.9	87.1	92.7	51.1	83.0	77.0	18.7
Visakhatnam	89.6	3.5	18.6	73.6	74.9	49.4	65.0	53.4	18.6
East Godavari	89.6	3.2	26.9	80.9	86.7	53.4	76.7	58.8	21.7
West Godavari	68.3	7.1	31.9	86.3	94.5	67.0	71.4	58.1	26.7
Krishna	83.6	2.8	28.0	84.7	92.8	68.2	85.9	67.6	33.8
Guntur	82.0	5.4	34.9	83.9	87.9	53.2	83.9	70.4	26.9
Prakasam	75.3	4.9	24.3	84.1	88.4	63.1	74.5	77.7	21.3
Nellore	83.2	4.4	24.1	82.0	84.8	42.5	79.8	70.7	13.2
Cuddapah	80.5	3.8	37.5	91.6	93.5	59.3	85.6	81.4	15.9
Kurnool	64.2	9.0	26.4	77.8	83.8	49.3	70.3	63.2	23.8
Anantapur	85.5	6.0	21.0	77.9	82.6	54.6	67.6	58.1	19.4
Chittoor	81.6	1.9	26.4	94.6	96.8	65.1	84.4	85.2	48.8
Total	78.8	4.3	29.3	81.3	85.6	56.2	74.7	64.3	21.9





	Pre- school	Out of school	Private school	Std 1-2	: Learning	levels	Std 3-	5 : Learning	levels
District	% Children (Age 3-4) in Anganwadi or other pre-school	% Children (Age 6-14) Out of school	% Children (Age 6-14) in Private school	% Children (Std 1-2) who CAN READ letters, words or more in OWN LANGUAGE	% Children (Std 1-2) who CAN RECOGNIZE NUMBERS (1-9) or more	READ letters or more in		% Children (Std 3-5) who CAN SUBTRACT or do more	% Children (Std 3-5) who CAN READ sentences in ENGLISH**
Tawang	41.8	10.5	13.1	92.3	93.5	90.6	74.7	86.8	87.8
West Kameng*	72.7	3.8	19.3	99.6	99.1		65.9	76.8	
East Kameng	66.9	1.9	9.8	89.0	83.9	86.4	60.5	72.7	38.4
Papumpare*	79.4	3.2	10.5	86.6	91.6		61.9	72.1	49.0
Lower Subansiri*	14.6	11.5	17.3	90.7	91.4		61.4	74.5	
Upper Subansiri	79.3	1.8	6.4	88.9	88.9	90.6	65.8	83.6	45.4
West Siang*	93.4	4.2	12.0	98.2	97.8		83.9	84.5	
East Siang*		0.8	21.6	95.5	96.4		58.1	70.7	
Upper Siang	71.8	3.0	14.8	89.3	91.2	92.3	49.8	47.6	44.4
Dibang Valley*	71.6	6.4	11.3	94.6	99.2		66.8	69.8	
Lohit	42.3	4.5	5.0	96.9	97.7	97.8	78.1	87.2	75.1
Changlang*	58.6	5.9	19.7	94.6	95.6		73.6	85.4	56.8
Tirap	26.1	8.1	5.4	94.0	93.7	93.3	66.9	74.9	55.4
Total	48.8	5.6	12.7	93.7	94.3	93.6	68.2	77.5	61.3



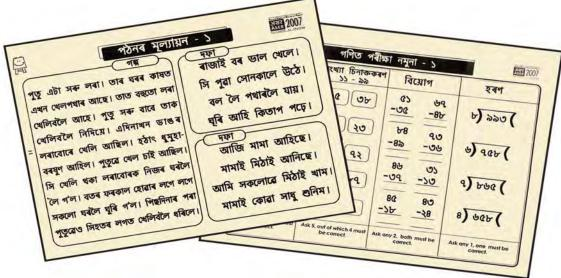
^{*} Blank cells indicate insufficient data.

^{**}The Basic English test is not given to children who take the Reading test in English. Since many children in Arunachal Pradesh took the Reading test in English, there is insufficient data for this parameter.





	Pre- school	Out of school	Private school	Std 1-2	2: Learning	levels	Std 3-	5 : Learning	levels
District	% Children (Age 3-4) in Anganwadi or other pre-school	% Children (Age 6-14) Out of school	% Children (Age 6-14) in Private school	% Children (Std 1-2) who CAN READ letters, words or more in OWN LANGUAGE	% Children (Std 1-2) who CAN RECOGNIZE NUMBERS (1-9) or more	% Children (Std 1-2) who CAN READ letters or more in ENGLISH		% Children (Std 3-5) who CAN SUBTRACT or do more	% Children (Std 3-5) who CAN READ sentences in ENGLISH
Kokrajhar	89.3	2.8	16.3	79.6	78.3	17.9	75.2	68.9	13.3
Dhubri	56.1	8.1	11.7	82.5	88.6	11.2	59.2	55.6	6.3
Goalpara	72.5	6.4	12.1	68.6	78.5	20.6	39.3	30.3	6.3
Bongaigaon	27.1	2.5	16.1	90.5	93.0	26.3	69.1	62.3	12.5
Barpeta	83.7	1.6	11.0	90.5	83.9	30.3	73.8	67.4	15.2
Kamrup	78.3	3.4	11.7	87.2	94.3	34.6	71.6	52.8	10.7
Nalbari	92.8	7.1	6.2	95.6	88.5	67.1	68.9	71.9	42.4
Darrang	65.0	7.0	14.9	75.6	73.6	15.7	69.3	61.0	7.7
Marigaon	72.9	4.3	10.1	74.4	69.5	18.2	63.2	57.9	15.6
Nagaon	90.7	8.4	5.8	87.4	86.0	28.3	68.2	63.2	13.9
Sonitpur	80.7	7.2	13.5	52.9	64.7	21.5	51.4	38.0	14.6
Lakhimpur	56.4	3.6	10.3	88.9	93.5	45.5	79.2	69.1	21.5
Dhemaji	71.3	4.0	11.8	77.4	81.8	13.4	69.3	63.2	9.9
Tinsukia	79.4	10.8	24.3	80.3	82.7	16.9	67.3	50.3	6.9
Dibrugarh	58.6	9.3	13.8	91.8	86.8	49.7	60.7	56.9	21.5
Sivasagar	54.2	6.3	9.1	85.3	87.9	36.7	79.3	64.0	14.1
Jorhat	94.0	2.9	14.7	93.9	82.8	55.2	80.0	61.8	18.0
Golaghat	76.9	4.4	13.9	79.7	78.3	18.6	54.7	44.4	14.5
Karbi Anglang	50.5	10.5	13.2	80.7	79.8	56.6	59.8	62.3	10.4
North Cachar Hill*	41.5	37.9	13.4	95.2	92.1		69.7	90.9	
Cachar	55.8	11.4	8.7	94.1	96.6	76.1	68.5	82.8	16.6
Karimganj	31.0	9.4	3.4	90.8	86.5	56.5	51.6	46.3	20.7
Hailakandi	22.4	17.2	7.4	83.6	84.6	35.0	57.4	54.7	11.5
Total	71.1	6.9	11.5	82.0	83.1	31.0	65.9	58.7	14.0



^{*} Blank cells indicate insufficient data.






		Out of	Private	Ch d d		laccada.	Std 2 E. Longing lovels			
	Pre- school	school	school	Std 1-2	2: Learning	ieveis	Std 3-5: Learning levels			
District	% Children (Age 3-4) in Anganwadi or other pre-school	% Children (Age 6-14) Out of school	% Children (Age 6-14) in Private school	% Children (Std 1-2) who CAN READ letters, words or more in OWN LANGUAGE	% Children (Std 1-2) who CAN RECOGNIZE NUMBERS (1-9) or more	READ letters or more in		% Children (Std 3-5) who CAN SUBTRACT or do more	% Children (Std 3-5) who CAN READ sentences in ENGLISH	
Pashchim Champaran	67.2	11.8	7.6	77.0	76.0	46.0	69.8	65.3	20.0	
Purbi Champaran	85.6	1.9	5.6	91.6	89.0	76.7	77.9	84.6	41.7	
Sheohar	44.4	9.9	3.6	60.0	55.6	36.8	48.5	48.6	17.1	
Sitamarhi	44.4	14.6	5.6	83.3	77.3	48.2	79.7	74.6	20.7	
Madhubani	63.3	3.5	3.5	78.4	72.1	53.2	70.5	72.2	34.4	
Supaul	66.2	3.9	1.9	56.0	54.2	35.7	50.4	49.8	13.2	
Araria	66.3	24.0	4.0	78.0	78.3	53.0	64.0	64.9	27.8	
Kishanganj	60.6	7.9	6.7	75.5	75.8	54.3	54.2	55.1	5.1	
Purnia	80.0	6.7	2.4	80.6	67.0	41.8	70.8	73.3	20.0	
Katihar	62.1	2.3	1.4	81.4	78.0	59.0	59.2	68.1	15.0	
Madhepura	78.1	15.1	3.7	87.5	91.0	80.9	83.1	85.6	52.4	
Saharsa	40.7	10.8	9.2	83.5	81.8	61.1	82.6	76.0	14.8	
Darbhanga	76.5	8.8	7.5	82.4	75.2	55.7	61.3	65.7	26.5	
Muzaffarpur	39.7	3.2	6.2	64.1	62.5	43.3	55.4	47.4	11.9	
Gopalganj	99.5	6.0	9.9	78.8	80.5	63.0	70.3	79.1	23.4	
Siwan	74.6	2.0	17.6	70.8	65.4	49.9	56.7	52.1	19.2	
Saran	58.8	10.2	7.5	82.4	75.3	62.8	62.8	67.9	22.1	
Vaishali	89.8	0.6	14.4	63.6	58.9	56.6	69.4	69.7	32.3	
Samastipur	56.8	2.8	6.3	65.4	57.3	42.2	73.8	71.4	19.2	
Begusarai	86.9	7.7	12.3	84.3	88.2	67.3	78.7	87.8	26.7	
Khagaria	45.5	11.3	8.3	75.1	71.6	54.8	70.6	72.8	22.0	
Bhagalpur*		4.0	4.8	71.3	67.8	48.3	64.8	72.6	28.7	
Banka	74.7	5.9	2.9	62.8	58.9	42.0	61.2	62.3	16.3	
Munger	37.1	4.5	7.8	73.6	72.0	59.7	68.7	71.4	36.5	
Lakhisarai	37.1	1.9	1.9	76.9	79.5	64.1	78.6	80.1	38.3	
Sheikhpura	55.1	6.6	2.5	57.7	61.3	32.0	70.0	69.5	25.9	
Nalanda	64.2	7.6	11.0	67.6	66.5	50.8	67.3	63.6	20.5	
Patna	63.3	3.0	17.7	75.3	81.4	59.5	67.5	68.3	29.0	
Bhojpur	71.2	4.8	10.2	74.1	75.5	53.2	59.8	68.1	19.9	
Buxar	72.1	4.0	9.1	84.7	80.9	65.9	72.4	74.9	25.5	
Kaimur (Bhabua)	74.8	1.0	8.5	80.0	76.2	56.2	79.1	73.3	29.9	
Rohtas	73.2	5.0	14.2	76.4	73.0	47.9	65.9	63.3	12.6	
Jehanabad	68.4	2.1	5.6	75.4	83.7	67.0	74.9	70.6	30.5	
Aurangabad	96.4	4.3	4.0	92.1	90.1	86.3	89.2	90.8	63.2	
Gaya	67.6	5.2	9.3	57.6	58.3	42.3	65.1	60.1	19.4	
Nawada	46.1	13.6	6.4	75.9	80.4	55.8	78.8	81.3	29.2	
Jamui	56.5	1.6	3.6	74.8	69.9	42.3	74.0	76.0	22.9	
Total	67.7	6.5	7.4	74.7	72.1	53.0	68.8	69.8	25.5	

^{*} Blank cells indicate insufficient data.





	Pre- school	Out of school	Private school	Std 1-2	: Learning	levels	Std 3-	5 : Learning	levels
District	% Children (Age 3-4) in Anganwadi or other pre-school	% Children (Age 6-14) Out of school	Children	% Children (Std 1-2) who CAN READ letters, words or more in OWN LANGUAGE	% Children (Std 1-2) who CAN RECOGNIZE NUMBERS (1-9) or more	READ letters or more in		CAN SUBTRACT or	% Children (Std 3-5) who CAN READ sentences in ENGLISH
Korea	98.7	3.3	7.7	75.2	76.3	55.6	27.8	20.5	1.1
Surguja	80.9	4.3	7.3	71.4	73.2	44.9	47.5	43.3	4.0
Jashpur	86.3	0.7	13.0	89.1	90.3	16.6	70.2	63.2	4.2
Raigarh	82.5	3.7	12.2	75.3	76.4	46.5	59.7	36.3	8.4
Korba	84.8	5.2	4.8	71.4	75.9	42.4	48.5	36.8	4.0
Janjgir Champa	81.4	3.9	16.4	63.4	63.7	37.3	50.4	42.3	5.2
Bilaspur	86.1	5.6	9.8	92.3	92.3	18.7	54.5	48.2	4.3
Kawardha	89.9	7.4	15.3	85.5	86.6	65.4	69.5	50.2	10.0
Rajnandgaon	85.4	4.3	5.2	84.2	87.8	59.1	71.6	63.3	3.7
Durg	91.9	3.2	4.7	87.5	86.8	41.6	66.3	51.2	4.9
Raipur	80.4	4.9	10.1	78.8	79.9	47.2	65.1	45.1	8.0
Mahasamund	88.6	4.8	4.8	75.0	82.9	58.5	66.6	62.5	23.2
Dhamtari	83.7	3.0	10.4	83.4	80.7	38.6	74.0	60.5	4.8
Kanker	91.0	6.1	4.1	80.6	79.3	42.7	64.5	56.4	5.9
Bastar	89.4	9.0	2.6	72.3	66.7	41.6	58.0	57.1	9.0
Total	85.8	4.6	8.5	78.9	79.6	42.3	59.6	48.9	6.4




Dadra and Nagar Haveli RURAL




Performance of districts

	Pre- school	Out of school	Private school	Std 1-2	2: Learning	levels	Std 3-5 : Learning levels		
District	% Children (Age 3-4) in Anganwadi or other pre-school		% Children (Age 6-14) in Private school	% Children (Std 1-2) who CAN READ letters, words or more in OWN LANGUAGE	(Std 1-2) who	READ letters or more in		(Std 3-5) who CAN SUBTRACT or	% Children (Std 3-5) who CAN READ sentences in ENGLISH
Dadra & Nagar	91.5	4.5	6.7	88.8	89.2	19.1	72.0	54.1	8.8
Total	91.5	4.5	6.7	88.8	89.2	19.1	72.0	54.1	8.8






	Pre- school	Out of school	Private school	Std 1-2	: Learning	levels	Std 3-5 : Learning levels			
District	% Children (Age 3-4) in Anganwadi or other pre-school		% Children (Age 6-14) in Private school	% Children (Std 1-2) who CAN READ letters, words or more in OWN LANGUAGE	(Std 1-2) wno			(Std 3-5) who CAN SUBTRACT or	% Children (Std 3-5) who CAN READ sentences in ENGLISH	
Diu	88.6	5.6	4.4	74.2	76.0	40.8	52.3	40.1	13.0	
Daman	97.8	0.4	28.6	91.5	95.7	56.2	72.2	67.4	35.2	
Total	95.5	1.6	23.1	88.4	92.2	53.5	67.9	61.5	30.5	






	Pre- school	Out of school	Private school	Std 1-2	: Learning	levels	Std 3-5 : Learning levels			
District	% Children (Age 3-4) in Anganwadi or other pre-school		% Children (Age 6-14) in Private school	% Children (Std 1-2) who CAN READ letters, words or more in OWN LANGUAGE	(Std 1-2) who		Level 1	(Std 3-5) who CAN SUBTRACT or	% Children (Std 3-5) who CAN READ sentences in ENGLISH	
North Goa	91.0	0.2	28.1	94.6	91.2	79.9	81.2	80.2	46.1	
South Goa	94.6	1.0	49.6	98.1	96.2	79.9	92.4	92.4	66.9	
Total	92.8	0.5	37.1	96.1	93.2	79.9	86.2	85.7	55.3	







	Pre- school	Out of school	Private school	Std 1-2	: Learning	levels	Std 3-	5 : Learning	levels
	% Children (Age 3-4) in Anganwadi or other pre-school	% Children (Age 6-14) Out of school	% Children (Age 6-14) in Private school	% Children (Std 1-2) who CAN READ letters, words or more in OWN LANGUAGE	% Children (Std 1-2) who CAN RECOGNIZE NUMBERS (1-9) or more	% Children (Std 1-2) who CAN READ letters or more in ENGLISH	% Children (Std 3-5) who CAN READ Level 1 (Std 1) text or more in OWN LANGUAGE	% Children (Std 3-5) who CAN SUBTRACT or do more	% Children (Std 3-5) who CAN READ sentences in ENGLISH
Kachchh	82.9	6.7	3.0	72.5	76.3	17.0	54.5	56.7	2.5
Banas Kantha	72.6	8.1	4.0	80.1	85.9	8.0	77.3	67.8	4.6
Patan	52.1	0.9	11.4	92.4	93.6	27.1	82.5	85.7	14.7
Mahesana	43.1	0.5	4.4	89.5	89.6	51.8	78.4	83.9	10.8
Sabar Kantha	79.3	3.7	2.4	79.2	75.2	18.5	57.9	52.3	5.7
Gandhinagar	82.2	6.5	1.6	78.4	80.3	11.1	50.0	32.0	1.6
Ahmedabad	76.9	4.6	10.2	83.8	75.3	28.1	63.3	49.7	9.8
Surendranagar	95.0	2.7	1.2	92.3	93.1	55.6	82.1	74.1	4.4
Rajkot	94.9	2.8	16.5	74.4	76.6	34.1	64.7	53.9	6.1
Jamnagar	82.1	4.1	14.8	91.8	95.2	54.8	74.0	66.7	16.5
Porbandar	97.3	4.0	6.7	87.5	85.2	30.0	67.8	54.9	12.7
Junagadh	84.9	1.0	3.8	84.5	89.5	48.9	68.0	61.0	19.6
Amreli	55.6	4.6	8.7	89.9	91.7	30.3	76.2	64.7	7.9
Bhavnagar	71.7	6.1	6.3	78.6	82.1	31.1	58.3	48.0	6.3
Anand	91.1	2.7	5.3	92.6	92.0	44.9	69.3	60.1	8.0
Kheda	94.6	1.6	5.2	72.4	80.5	35.3	60.0	45.7	6.9
Panch Mahals	88.8	2.4	1.7	74.8	76.5	13.8	52.2	46.4	3.0
Dahod	90.6	3.6	5.4	76.6	83.5	23.0	56.1	45.2	1.4
Vadodara	79.4	4.1	5.6	75.0	78.1	12.9	51.3	29.5	0.7
Narmada	85.9	3.1	5.6	65.2	66.2	7.0	23.1	34.0	0.6
Bharuch	87.5	4.5	4.5	76.6	81.4	33.7	53.8	51.5	7.7
Surat	84.8	4.9	5.6	87.2	90.9	12.4	58.6	47.9	3.3
The Dangs	84.8	9.1	2.3	63.5	71.0	28.4	50.9	36.3	3.2
Navsari	67.3	0.4	3.4	99.4	96.1	31.5	77.8	74.3	5.9
Valsad	84.2	2.5	4.9	84.2	85.3	18.2	61.8	40.8	2.5
Total	82.1	3.7	5.8	81.7	83.9	26.9	64.6	56.0	6.5







	Pre- school	Out of school	Private school	Std 1-2	: Learning	levels	Std 3-	5 : Learning	levels
District	% Children (Age 3-4) in Anganwadi or other pre-school		Children	% Children (Std 1-2) who CAN READ letters, words or more in OWN LANGUAGE	% Children (Std 1-2) who CAN RECOGNIZE NUMBERS (1-9) or more	READ letters or more in	% Children (Std 3-5) who CAN READ Level 1 (Std 1) text or more in OWN LANGUAGE	% Children (Std 3-5) who CAN SUBTRACT or do more	% Children (Std 3-5) who CAN READ sentences in ENGLISH
Ambala	82.6	1.0	40.3	81.6	84.2	72.0	62.9	65.1	29.5
Bhiwani*		2.7	37.7	84.4	80.5	60.4	73.4	74.9	36.0
Fatehabad	96.3	3.2	34.5	66.9	72.1	44.1	68.4	61.2	15.2
Hisar*		3.0	38.2	71.8	75.6	70.5	71.8	70.7	28.8
Jhajjar	94.2	0.7	45.3	84.7	87.2	74.2	79.4	76.5	42.1
Jind	81.8	2.6	31.0	78.3	69.7	59.1	66.4	65.0	28.9
Kaithal	83.3	3.0	40.2	84.0	83.1	77.5	69.2	73.9	44.8
Karnal	83.6	4.3	29.7	72.5	76.3	57.0	62.9	61.6	14.0
Kurukshetra*		2.1	37.3	80.4	83.6	82.9	67.5	67.6	51.3
Mahendragarh	90.6	1.8	42.2	76.8	78.2	64.9	79.7	77.8	47.2
Panchkula	93.6	1.6	20.3	88.3	94.4	87.2	81.7	93.4	34.4
Panipat*		1.7	38.4	85.1	87.4	74.9	81.1	74.9	36.3
Rewari	83.8	1.4	44.7	89.0	89.0	74.2	87.4	87.2	62.4
Rohtak*		2.0	48.1	87.5	87.4	81.7	75.6	73.1	42.0
Sirsa	63.0	4.5	31.8	85.4	85.6	67.5	70.9	72.4	35.3
Sonipat	90.8	1.9	45.5	95.7	93.4	89.4	85.6	86.7	51.4
Yamunanagar	74.1	3.9	32.2	68.4	76.8	51.0	67.5	65.8	30.4
Mewat	39.6	14.9	14.4	58.7	61.4	42.3	58.8	47.7	16.0
Faridabad	50.3	4.0	45.3	65.2	67.3	55.9	75.1	75.4	27.3
Gurgaon	83.4	3.0	25.7	78.6	79.1	54.7	78.1	76.7	14.3
Total	77.1	3.6	36.0	77.5	78.6	64.9	72.2	70.9	33.9




^{*} Blank cells indicate insufficient data.

Himachal Pradesh RURAL



Performance of districts

	Pre- school	Out of school	Private school	Std 1-2	: Learning	levels	Std 3-	5 : Learning	levels
District	% Children (Age 3-4) in Anganwadi or other pre-school	% Children (Age 6-14) Out of school	% Children (Age 6-14) in Private school	% Children (Std 1-2) who CAN READ letters, words or more in OWN LANGUAGE	% Children (Std 1-2) who CAN RECOGNIZE NUMBERS (1-9) or more	READ letters or more in	% Children (Std 3-5) who CAN READ Level 1 (Std 1) text or more in OWN LANGUAGE	% Children (Std 3-5) who CAN SUBTRACT or do more	% Children (Std 3-5) who CAN READ sentences in ENGLISH
Bilaspur	94.6	0.5	25.6	88.5	89.7	87.2	88.5	84.2	50.3
Chamba	86.8	4.6	4.4	84.4	89.3	69.6	71.1	66.1	28.6
Hamirpur	94.1	0.0	36.0	95.5	97.2	93.8	91.1	91.4	54.9
Kangra	93.5	0.1	36.1	95.0	96.7	87.7	83.9	74.9	40.9
Kinnaur	85.9	0.1	12.4	95.5	94.6	89.4	81.7	74.5	42.2
Kullu	86.2	1.0	12.0	91.6	94.2	74.2	84.9	83.4	48.9
Lahul&Spiti	90.4	1.0	13.3	85.5	89.2	77.1	88.5	78.5	50.8
Mandi	96.7	1.1	19.3	95.0	95.0	84.5	90.1	89.5	44.9
Shimla	79.2	0.9	21.3	99.5	99.0	87.9	95.3	92.0	57.2
Sirmaur	89.8	1.6	10.9	87.3	89.0	64.3	68.0	66.4	24.8
Solan	96.4	0.7	18.3	89.0	91.1	84.2	88.3	86.2	60.5
Una	98.7	0.6	21.2	84.1	86.7	81.0	79.3	65.5	38.2
Total	91.4	1.0	22.6	92.1	93.6	82.4	84.7	80.0	44.2

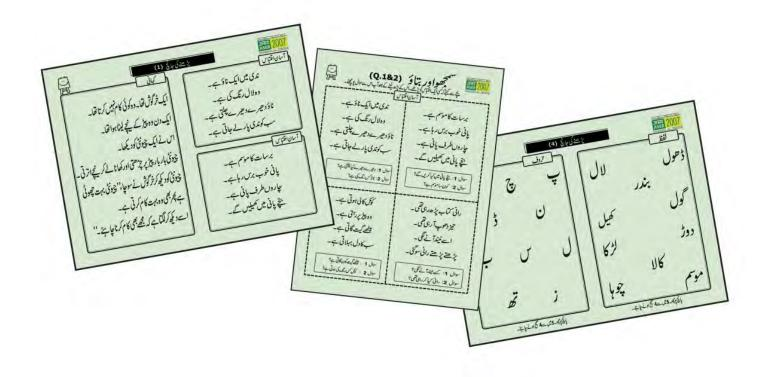


Jammu and Kashmir RURAL



Performance of districts

	Pre- school	Out of school	Private school	Std 1-2	2: Learning	levels	Std 3-	5 : Learning	levels
District	% Children (Age 3-4) in Anganwadi or other pre-school		Children	% Children (Std 1-2) who CAN READ letters, words or more in OWN LANGUAGE	(Std 1-2) who			% Children (Std 3-5) who CAN SUBTRACT or do more	% Children (Std 3-5) who CAN READ sentences in ENGLISH
Anantnag	52.7	9.6	31.2	97.3	98.0	90.1	70.6	80.3	47.5
Budgam	69.7	4.0	19.1	89.7	94.2	92.3	38.4	57.8	37.2
Baramulla	53.7	6.3	46.3	90.9	94.6	93.2	48.2	65.9	55.6
Doda*		1.0	19.6	97.9	98.7	97.6	73.2	84.8	50.3
Jammu	71.9	0.1	43.8	85.4	86.4	81.9	51.2	59.0	34.5
Kargil	56.4	1.7	31.4	96.1	96.4	94.9	60.5	62.3	43.9
Kathua	70.8	1.7	40.4	96.9	97.4	97.8	40.3	72.7	26.4
Kupwara*		1.3	38.7	90.6	90.5		56.6	66.9	50.0
Leh (Ladakh)	78.7	1.3	36.0	100.0	100.0	97.0	56.0	64.4	22.2
Pulwama	62.1	3.5	27.1	88.9	91.7	92.9	34.4	52.5	14.8
Poonch*		4.2	14.1	96.2	95.8	92.5	51.9	60.9	14.5
Rajauri*		0.0	32.8	100.0	99.7	100.0	41.2	80.4	4.7
Srinagar*		3.2	27.0	94.5	94.4	87.5	32.9	48.0	12.5
Udhampur*		2.9	3.8	84.9	89.6	85.5	55.2	59.0	20.0
Total	63.9	3.6	29.7	92.1	93.7	91.2	51.8	67.0	29.8

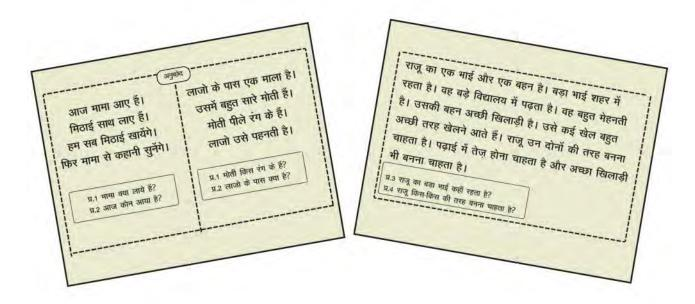


^{*} Blank cells indicate insufficient data.






	Pre- school	Out of school	Private school	Std 1-2	2 : Learning	levels	Std 3-	5 : Learning	levels
District	% Children (Age 3-4) in Anganwadi or other pre-school	% Children (Age 6-14) Out of school	Children	% Children (Std 1-2) who CAN READ letters, words or more in OWN LANGUAGE	% Children (Std 1-2) who CAN RECOGNIZE NUMBERS (1-9) or more	% Children (Std 1-2) who CAN READ letters or more in ENGLISH	% Children (Std 3-5) who CAN READ Level 1 (Std 1) text or more in OWN LANGUAGE	% Children (Std 3-5) who CAN SUBTRACT or do more	% Children (Std 3-5) who CAN READ sentences in ENGLISH
Garhwa	43.3	3.9	4.5	62.7	66.6	37.2	66.6	60.8	9.9
Palamu	65.5	3.2	7.4	69.5	63.5	40.4	61.4	55.1	23.1
Chatra	69.4	4.0	7.5	48.1	49.1	31.2	47.3	37.6	4.5
Hazaribag	87.8	1.0	24.5	89.3	85.6	75.3	71.8	68.2	20.1
Kodarma	76.2	2.1	19.0	85.0	87.2	69.9	73.5	71.6	27.0
Giridih	56.2	4.5	14.5	67.2	69.1	59.0	77.8	74.5	30.3
Deoghar	97.8	4.0	8.2	82.4	81.3	56.6	64.9	62.4	7.6
Godda	72.4	5.0	11.0	83.0	80.6	44.5	73.0	69.4	18.2
Sahibganj	50.7	7.0	4.9	67.4	62.4	34.2	59.8	59.1	22.0
Pakur	77.2	6.8	3.8	67.6	74.2	49.3	52.1	53.7	19.7
Dumka	46.6	12.2	0.4	89.7	84.8	12.7	58.9	65.2	1.6
Dhanbad	68.0	2.3	11.8	85.3	83.7	73.0	85.3	87.0	38.7
Bokaro	51.6	3.7	6.8	72.6	65.3	49.6	45.0	40.1	12.0
Ranchi	90.0	5.5	16.0	67.2	67.4	45.6	53.0	41.3	7.4
Lohardaga	63.5	6.3	12.5	69.0	67.6	48.4	65.9	58.6	20.1
Gumla	88.5	3.5	7.8	79.1	74.7	48.4	73.0	54.8	14.5
West Singhbhum	64.6	14.2	6.1	99.5	90.5	26.1	40.5	33.4	3.7
East Singhbhum	76.7	5.9	7.1	88.3	81.4	75.2	63.7	48.5	11.3
Latehar	75.7	5.7	6.9	76.4	71.2	49.7	67.5	62.1	17.9
Jamtara	88.2	2.3	1.7	94.6	92.4	75.8	72.8	73.8	21.1
Sindega	73.2	4.3	13.3	80.7	84.0	70.5	68.2	59.2	10.1
Saraikela	66.9	5.8	4.9	92.3	90.6	71.2	67.2	69.4	16.4
Total	71.5	5.0	10.3	76.9	75.1	52.3	64.1	58.9	16.6







	Pre- school	Out of school	Private school	Std 1-2	2: Learning	levels	Std 3-	5 : Learning	levels
District	% Children (Age 3-4) in Anganwadi or other pre-school	% Children (Age 6-14) Out of school	% Children (Age 6-14) in Private school	% Children (Std 1-2) who CAN READ letters, words or more in OWN LANGUAGE	% Children (Std 1-2) who CAN RECOGNIZE NUMBERS (1-9) or more	% Children (Std 1-2) who CAN READ letters or more in ENGLISH		% Children (Std 3-5) who CAN SUBTRACT or do more	% Children (Std 3-5) who CAN READ sentences in ENGLISH
Belgaum	100.0	2.7	15.3	85.0	90.4	36.1	57.7	44.8	4.9
Bagalkot	100.0	1.7	12.1	78.5	77.1	24.9	62.0	33.3	7.9
Bijapur	98.3	1.9	6.5	69.3	65.3	31.6	52.3	36.7	4.6
Gulbarga	91.6	9.5	7.5	78.1	70.6	32.5	43.1	32.7	6.5
Bidar	94.5	4.6	14.5	70.1	68.6	31.1	43.0	28.9	4.2
Raichur	82.6	18.7	7.2	74.3	73.4	22.0	42.4	21.0	1.3
Koppal	90.7	5.0	15.8	64.8	71.0	26.4	44.6	21.8	7.9
Gadag	92.4	2.7	8.0	75.3	76.0	43.5	52.8	27.0	3.2
Dharwad	92.4	2.0	10.0	66.3	73.7	23.7	50.4	19.7	5.4
Uttar Kannada	89.1	0.3	3.0	100.0	98.5	38.1	76.2	75.5	8.3
Haveri	96.7	3.8	6.5	81.5	75.3	40.1	51.3	21.9	0.8
Bellary	97.1	7.0	10.4	67.8	66.2	24.4	44.7	40.2	5.2
Chitradurga	95.5	1.7	8.8	91.0	82.0	52.4	53.0	49.8	10.8
Davangere	91.3	3.8	17.1	77.4	78.4	51.9	44.3	37.3	5.5
Shimoga	93.3	2.0	7.7	85.9	77.9	45.5	72.5	52.6	13.0
Udupi	92.2	1.0	40.3	99.3	98.7	70.3	93.5	89.1	22.6
Chikmagalur	62.8	3.3	6.9	99.4	95.7	51.2	63.4	56.5	5.2
Tumkur	91.2	0.6	13.7	91.2	88.8	52.0	58.2	39.7	8.5
Kolar	100.0	1.9	10.7	92.5	88.2	24.2	57.2	52.6	6.6
Bangalore	97.0	0.9	27.8	82.8	88.8	43.3	59.7	51.3	8.1
Bangalore Rural	94.2	0.4	12.7	85.1	84.0	40.0	66.9	57.5	18.2
Mandya	97.0	0.1	1.0	98.8	95.2	68.9	56.3	52.3	9.3
Hassan	95.6	2.4	8.0	96.4	94.9	49.6	78.3	59.0	5.1
Dakshin Kannada	95.6	0.9	18.4	98.9	97.7	85.1	73.9	59.4	19.3
Kodagu	100.0	1.0	18.2	93.6	90.4	52.0	70.8	55.6	3.0
Mysore	74.3	2.9	12.4	74.4	82.0	43.3	40.0	35.1	4.2
Chamaraj Nagar	100.0	2.6	8.1	89.9	90.6	38.9	65.8	58.0	2.9
Total	91.8	3.5	11.6	83.5	82.1	41.0	57.2	44.5	7.4







	Pre- school	Out of school	Private school	Std 1-2	2: Learning	levels	Std 3-	5 : Learning	levels
District	% Children (Age 3-4) in Anganwadi or other pre-school	% Children (Age 6-14) Out of school	% Children (Age 6-14) in Private school	% Children (Std 1-2) who CAN READ letters, words or more in OWN LANGUAGE	% Children (Std 1-2) who CAN RECOGNIZE NUMBERS (1-9) or more	% Children (Std 1-2) who CAN READ letters or more in ENGLISH	% Children (Std 3-5) who CAN READ Level 1 (Std 1) text or more in OWN LANGUAGE	% Children (Std 3-5) who CAN SUBTRACT or do more	% Children (Std 3-5) who CAN READ sentences in ENGLISH
Kasaragod	80.3	1.9	47.3	95.9	97.0	82.0	82.3	72.0	45.3
Kannur	95.4	1.0	68.3	95.7	94.3	85.9	79.3	66.4	33.5
Wayanad*		0.4	49.3	95.1	93.6	79.1	70.6	25.3	23.4
Kozhikode	96.6	0.3	58.0	96.9	96.3	71.1	91.8	75.0	41.4
Malappuram	77.5	0.4	55.4	96.8	94.6	70.1	72.9	67.6	33.6
Palakkad	84.8	0.4	36.1	95.1	95.1	72.9	77.6	74.7	37.2
Thrissur	93.9	0.2	62.7	98.1	99.0	83.0	83.9	68.2	41.7
Ernakulam	93.7	0.6	79.1	98.8	96.9	93.1	90.3	72.2	58.4
Idukki	93.4	0.0	69.7	95.4	96.1	89.0	68.1	55.9	39.3
Kottayam	100.0	0.2	74.6	93.0	90.7	85.0	87.8	82.2	63.6
Alappuzha	95.5	0.0	51.9	98.3	95.4	84.9	88.1	84.4	55.7
Pathanamthitta	95.1	0.0	62.9	90.5	97.5	87.5	74.0	74.3	44.8
Kollam	100.0	0.4	41.8	99.1	100.0	90.7	84.7	78.9	44.0
Thiruvananthapuram	100.0	0.4	35.9	98.5	97.7	83.7	87.9	76.5	48.8
Total	92.6	0.4	55.2	96.7	96.1	81.6	82.2	71.9	44.0



^{*} Blank cells indicate insufficient data.



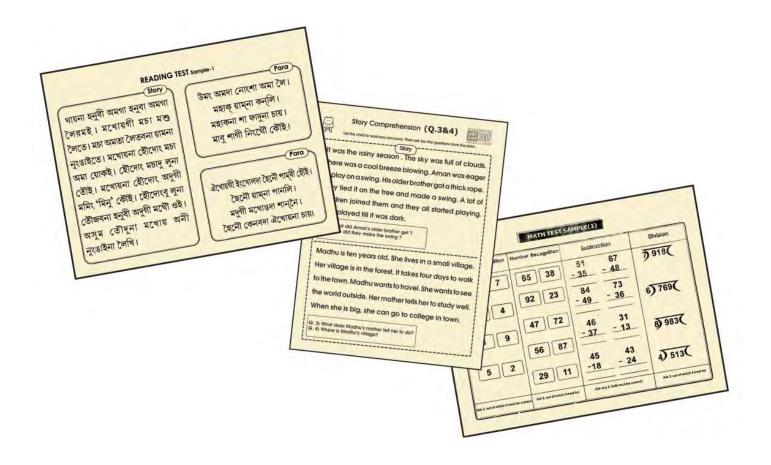


	Pre- school	Out of school	Private school	Std 1-2	: Learning	levels	Std 3-5 : Learning levels			
District	% Children (Age 3-4) in Anganwadi or other pre-school	% Children	% Children	% Children (Std 1-2) who CAN READ letters, words or more in OWN LANGUAGE	% Children (Std 1-2) who CAN RECOGNIZE NUMBERS (1-9) or more		% Children (Std 3-5) who CAN READ Level 1 (Std 1) text or more in OWN LANGUAGE	% Children (Std 3-5) who CAN SUBTRACT or do more	% Children (Std 3-5) who CAN READ sentences in ENGLISH	
Nandurbar	95.0	9.2	15.8	69.7	69.4	18.9	71.6	44.6	15.2	
Dhule	97.6	2.7	40.0	90.8	92.1	50.5	84.3	33.0	16.5	
Jalgaon	97.7	1.1	27.8	99.1	99.5	23.3	91.4	61.2	11.0	
Buldana	91.9	1.4	13.6	95.2	95.7	69.4	85.5	84.7	35.3	
Akola	100.0	3.4	31.4	77.2	79.0	40.4	87.9	73.8	31.7	
Washim	95.0	1.6	23.5	91.0	94.8	58.9	81.6	76.0	19.3	
Amravati	97.6	1.1	38.5	87.2	87.7	40.9	76.0	52.4	17.3	
Wardha	98.5	1.2	26.0	95.9	92.7	56.3	88.4	67.2	12.5	
Nagpur	99.1	0.4	41.7	92.4	93.0	37.8	83.2	67.0	8.4	
Bhandara	93.1	0.9	36.5	96.1	95.4	47.7	92.2	71.7	11.2	
Gondia	99.5	0.4	21.2	95.6	95.1	47.3	82.3	63.3	9.7	
Gadchiroli	86.8	4.4	27.3	87.7	87.7	46.0	76.6	71.4	10.6	
Chandrapur	98.0	2.4	24.2	84.2	82.9	25.6	73.2	43.3	2.9	
Yavatmal	95.7	2.3	25.0	89.4	88.8	31.2	77.6	56.1	10.2	
Nanded	95.6	2.8	21.6	93.4	94.1	39.7	81.4	59.1	10.2	
Hingoli	100.0	0.9	22.5	94.7	97.8	43.7	83.3	51.6	8.9	
Parbhani	89.2	3.5	25.1	91.3	91.2	49.0	86.5	75.5	16.9	
Jalna	86.3	0.2	13.1	90.5	92.1	29.6	83.9	76.2	10.4	
Aurangabad	87.5	3.4	22.5	79.1	88.2	40.2	68.5	38.9	21.0	
Nashik	77.1	2.2	18.2	86.7	90.4	15.0	76.0	46.5	4.9	
Thane	93.6	4.3	23.4	97.2	97.2	42.3	89.3	72.4	9.2	
Raigad	99.3	1.8	36.4	94.8	97.1	34.3	93.5	86.2	43.5	
Pune	100.0	0.5	27.9	91.6	90.6	45.0	84.5	76.7	15.5	
Ahmednagar	99.4	0.7	37.2	97.0	97.3	39.3	95.7	76.2	14.2	
Beed	88.2	2.5	18.2	92.1	93.0	26.1	92.5	74.3	4.1	
Latur	98.9	0.5	20.8	90.5	92.7	41.3	82.8	73.9	21.0	
Osmanabad	91.5	1.1	25.6	92.2	95.3	61.5	89.6	69.6	22.8	
Solapur	93.3	2.3	30.5	97.1	97.9	60.2	92.4	82.8	31.1	
Satara	95.3	1.0	26.7	99.1	97.8	38.0	89.4	83.2	13.0	
Ratnagiri	93.3	0.5	5.9	97.8	97.2	35.6	86.4	73.3	11.3	
Sindhudurg	93.4	0.5	7.9	100.0	98.9	58.8	95.9	85.6	31.7	
Kolhapur	83.7	0.5	21.9	93.2	93.2	52.2	83.0	72.0	12.9	
Sangli	82.3	0.3	35.7	94.2	95.8	41.9	85.5	69.8	10.3	
Total	93.3	1.8	25.8	92.1	93.0	40.0	85.0	67.4	15.2	





	Pre- school	Out of school	Private school	Std 1-2	2: Learning	levels	Std 3-	5 : Learning	levels
District	% Children (Age 3-4) in Anganwadi or other pre-school		% Children (Age 6-14) in Private school	% Children (Std 1-2) who CAN READ letters, words or more in OWN LANGUAGE	CAN RECOGNIZE	READ letters		% Children (Std 3-5) who CAN SUBTRACT or do more	% Children (Std 3-5) who CAN READ sentences in ENGLISH**
Senapati	80.8	9.0	42.6	84.1	89.2		36.3	53.8	
Tamenglong	86.9	4.5	34.9	99.1	99.4		75.9	77.9	
Churachandpur	6.9	1.6	83.6	98.6	99.1		96.4	90.0	
Bishnupur	61.0	7.0	62.3	93.9	93.1		72.1	85.4	
Thoubal	97.9	0.7	64.7	100.0	100.0		96.1	99.5	
Imphal West	83.1	12.2	63.7	97.0	99.0		62.8	81.3	
Imphal East	77.2	0.8	62.2	100.0	100.0		75.1	84.1	
Ukhrul*		3.0	43.1	99.4	99.7		81.5	94.4	
Chandel	91.3	4.5	33.1	100.0	100.0		94.7	96.1	
Total	79.5	4.5	57.3	97.1	97.9		77.5	85.1	



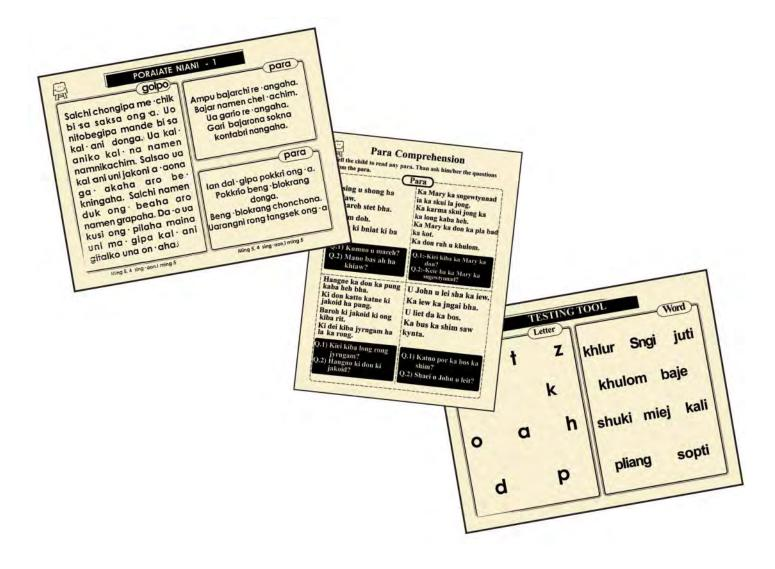
^{*}Blank cells indicate insufficient data.

^{**}Manipur has insufficient data to report English results.





	Pre- school	Out of school	Private school	Std 1-2	2: Learning	levels	Std 3-5 : Learning levels			
District	% Children (Age 3-4) in Anganwadi or other pre-school		% Children (Age 6-14) in Private school	% Children (Std 1-2) who CAN READ letters, words or more in OWN LANGUAGE	% Children (Std 1-2) who CAN RECOGNIZE NUMBERS (1-9) or more	% Children (Std 1-2) who CAN READ letters or more in ENGLISH		% Children (Std 3-5) who CAN SUBTRACT or do more	% Children (Std 3-5) who CAN READ sentences in ENGLISH	
West Garo Hills*		9.9	21.5	97.5	97.2	90.1	75.6	77.0	39.4	
East Garo Hills	91.4	4.8	14.0	86.8	83.6	78.9	77.7	64.9	46.2	
West Khasi Hills	96.0	5.8	47.5	99.5	99.5	97.0	59.9	86.3	16.4	
Ri Bhoi*	93.0	3.6	40.7	93.8	93.5		91.0	96.4		
East Khasi Hills	82.6	4.8	69.4	97.2	98.8	99.1	91.3	93.7	84.3	
Jaintia Hills	24.0	14.2	31.9	99.2	100.0	74.6	99.3	98.9	81.9	
Total	67.4	7.5	40.3	96.7	96.7	88.9	82.2	84.2	56.3	



^{*} Blank cells indicate insufficient data.




	Pre- school	Out of school	Private school	Std 1-2	2: Learning	levels	Std 3-	5 : Learning	levels
District	% Children (Age 3-4) in Anganwadi or other pre-school	% Children (Age 6-14) Out of school	% Children (Age 6-14) in Private school	% Children (Std 1-2) who CAN READ letters, words or more in OWN LANGUAGE	% Children (Std 1-2) who CAN RECOGNIZE NUMBERS (1-9) or more	% Children (Std 1-2) who CAN READ letters or more in ENGLISH		% Children (Std 3-5) who CAN SUBTRACT or do more	% Children (Std 3-5) who CAN READ sentences in ENGLISH
Sheopur	100.0	1.3	9.2	98.6	96.1	47.3	69.0	63.7	8.3
Morena	95.2	0.2	14.5	96.9	96.9	48.2	82.0	78.4	5.8
Bhind	76.6	0.7	12.6	83.6	83.6	61.3	63.8	60.1	15.0
Gwalior	98.0	1.3	8.8	67.8	69.4	46.1	43.8	33.9	6.9
Datia	93.4	1.0	10.4	88.5	89.8	63.9	74.1	76.7	1.8
Shivpuri	93.7	0.3	1.2	93.6	96.4	52.3	97.5	94.2	3.9
Guna	98.8	2.7	8.4	93.2	92.4	32.5	73.3	62.0	9.1
Tikamgarh	78.8	1.7	4.2	93.0	95.5	24.7	86.7	86.8	1.8
Chhatarpur	98.4	2.1	9.1	94.0	91.8	76.1	89.1	84.2	4.4
Panna	55.6	3.0	18.6	86.3	83.4	69.7	81.6	73.6	30.2
Sagar	100.0	1.6	13.1	90.6	90.3	49.5	76.5	69.8	5.3
Damoh	91.8	0.9	9.1	91.7	90.3	52.4	87.2	84.8	6.1
Satna	91.9	2.9	19.0	85.5	90.7	51.9	70.4	62.6	5.6
Rewa	75.0	1.8	18.6	84.6	76.5	36.0	68.4	58.9	15.9
Umaria	81.3	0.4	6.8	89.0	92.0	36.4	67.7	61.3	4.8
Shahdol	99.3	2.6	3.7	86.8	85.8	57.1	82.5	75.4	10.7
Sidhi	92.1	1.6	11.7	90.1	89.8	79.0	81.0	72.0	18.4
Neemuch	100.0	1.7	25.1	90.9	91.8	82.8	95.6	89.8	62.8
Mandsaur	96.9	2.2	27.0	98.4	97.4	74.6	77.8	69.7	10.9
Ratlam	75.9	4.8	17.5	93.9	92.2	86.5	88.1	85.4	16.0
Ujjain	92.5	3.1	15.1	98.8	97.6	65.1	92.8	92.4	7.8
Shajapur	98.3	2.6	25.5	95.7	94.1	80.9	78.7	75.8	17.2
Dewas	95.5	0.0	20.8	98.0	98.3	73.7	87.0	86.5	31.4
Jhabua	99.5	7.8	2.6	93.3	91.4	55.1	92.3	89.3	3.7
Dhar	87.8	4.9	17.3	99.1	97.3	53.9	97.6	97.4	5.7
Indore	95.6	1.1	34.0	98.3	99.3	72.7	93.9	89.8	20.3
West Nimar	98.3	2.7	18.6	95.5	95.5	55.2	92.3	91.4	8.1
Barwani	90.4	2.4	3.8	100.0	100.0	74.0	88.4	86.9	20.7
East Nimar	84.9	3.4	11.5	100.0	99.3	96.0	97.0	96.8	51.2
Rajgarh	98.6	1.6	11.5	96.2	94.2	44.2	95.2	95.0	22.6
Vidisha	99.6	1.8	13.3	97.1	96.6	93.4	92.5	91.5	39.8
Bhopal	100.0	2.3	16.3	94.1	94.7	41.0	92.2	85.2	4.7
Sehore	98.7	1.8	24.1	90.7	92.0	62.9	83.4	81.9	5.1
Raisen	91.1	3.4	18.2	96.6	96.6	48.9	86.0	83.0	20.0
Betul	99.3	2.4	9.4	98.8	98.3	51.5	91.1	84.5	2.9
Harda	80.2	1.8	14.9	95.3	94.0	47.9	93.3	89.3	8.2
Hoshangabad	100.0	1.0	10.2	95.6	95.9	60.2	95.5	89.8	9.5
Katni	88.2	1.9	10.7	96.1	93.6	82.8	88.8	82.6	35.7
Jabalpur	97.7	0.7	7.4	92.8	90.3	73.9	72.8	60.0	16.3
Narsinghpur	100.0	1.8	14.0	96.1	96.1	62.2	84.2	73.0	10.2
Dindori	97.4	1.3	5.8	88.8	85.4	68.8	71.6	55.3	14.0
Mandla	91.2	2.4	12.2	88.8	81.5	51.2	73.1	71.6	7.0
Chhindwara	92.2	2.9	10.4	87.6	93.3	52.2	69.2	61.7	12.7
Seoni	94.5	1.0	5.8	95.3	94.9	85.8	90.4	86.0	6.8
Balaghat	96.8	1.1	19.9	100.0	100.0	58.1	77.9	63.1	4.5
Total	92.4	2.2	13.2	93.0	92.4	60.5	83.0	77.7	13.0





	Pre- school	Out of school	Private school	Std 1-2	2: Learning	levels	Std 3-	5 : Learning	levels
District	% Children (Age 3-4) in Anganwadi or other pre-school	% Children (Age 6-14) Out of school	Children	% Children (Std 1-2) who CAN READ letters, words or more in OWN LANGUAGE	CAN RECOGNIZE	READ letters or more in		(Std 3-5) who CAN SUBTRACT or	% Children (Std 3-5) who CAN READ sentences in ENGLISH**
Mon	85.3	6.5	31.4	97.3	98.9		65.3	70.0	
Mokokchung*		0.9	46.0	99.4	100.0		83.0	72.5	
Zunheboto	2.4	4.0	52.6	90.3	87.1		57.9	67.3	
Dimapur	4.1	0.4	58.8	99.6	100.0		92.5	97.4	
Phek	68.2	3.4	36.6	100.0	100.0		76.7	77.6	
Peren	72.1	1.9	25.2	96.4	96.4		81.2	83.3	
Longleng	72.7	3.1	16.8	96.2	97.6		40.6	75.9	
Kiphire*		0.3	46.7	100.0	100.0		62.3	66.3	
Tuensang	38.8	7.2	10.5	98.0	97.0		59.7	58.9	
Kohima	63.6	0.7	44.9	97.6	98.8		74.8	76.5	
Total	48.8	3.3	37.0	98.0	98.3		71.7	74.4	



ASER 2007 221

^{*} Blank cells indicate insufficient data.

** Nagaland children were tested in English; therefore data is not reported for English as a second language.





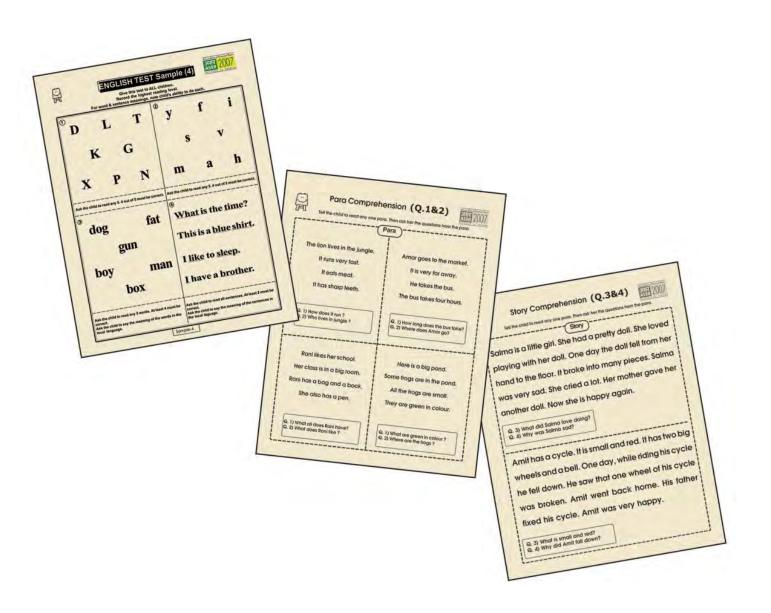
	Pre- school	Out of school	Private school	Std 1-2	2 : Learning	levels	Std 3-	5 : Learning	levels
District	% Children (Age 3-4) in Anganwadi or other pre-school		% Children (Age 6-14) in Private school	% Children (Std 1-2) who CAN READ letters, words or more in OWN LANGUAGE	% Children (Std 1-2) who CAN RECOGNIZE NUMBERS (1-9) or more	READ letters or more in	% Children (Std 3-5) who CAN READ Level 1 (Std 1) text or more in OWN LANGUAGE	% Children (Std 3-5) who CAN SUBTRACT or do more	% Children (Std 3-5) who CAN READ sentences in ENGLISH
Bargarh	90.0	6.0	3.8	83.3	75.6	43.3	56.2	43.8	15.0
Jharsuguda	94.6	5.3	8.3	79.9	70.9	40.1	61.9	46.2	10.1
Sambalpur	86.0	6.1	7.4	81.4	76.6	34.5	64.9	42.2	11.2
Deogarh	90.5	6.0	8.7	73.9	73.8	50.7	71.2	75.7	33.8
Sundargarh	87.4	8.0	8.4	67.4	70.5	45.1	52.1	39.2	21.1
Kendujhar	76.0	7.6	2.2	77.4	79.2	46.7	65.5	58.1	27.3
Mayurbhanj	87.6	12.1	0.8	87.3	76.7	28.4	70.5	66.8	22.8
Baleshwar*		3.1	0.1	89.1	82.7	63.8	75.2	61.8	23.6
Bhadrak	86.1	1.6	1.1	87.7	80.3	51.6	74.7	65.1	29.3
Kendraparha	73.6	3.6	4.0	84.0	85.7	55.6	75.4	73.3	28.3
Jagatsinghapur	98.7	1.7	6.0	81.4	83.8	45.3	79.3	67.2	35.2
Cuttack	75.4	2.8	6.4	91.0	90.6	70.5	77.2	62.9	29.3
Jajapur	92.7	2.6	3.2	82.4	78.6	43.1	79.2	71.8	31.2
Dhenkanal	85.3	5.1	2.9	82.0	83.1	54.2	50.8	46.4	16.0
Anugul*		0.2	0.0	57.9	57.7	22.7	44.6	20.4	3.7
Nayagarh	81.1	5.0	5.7	73.0	73.5	52.5	73.0	55.8	19.2
Khordha	89.6	2.9	3.4	80.9	82.1	45.1	75.5	61.5	16.4
Puri	92.0	2.1	3.1	98.1	92.5	69.8	87.0	83.5	40.6
Ganjam	45.3	9.0	2.4	70.0	70.3	31.4	56.7	42.1	16.7
Gajapati	89.7	13.5	7.8	68.4	72.7	43.5	53.4	53.7	12.6
Kandhamal	70.4	12.0	3.7	73.3	68.8	39.2	59.8	50.6	15.9
Bauda	84.5	5.8	3.1	75.0	70.8	26.5	64.2	46.2	8.8
Sonapur	87.3	8.7	1.1	73.4	68.0	30.3	70.5	50.8	18.7
Balangir	67.3	9.8	5.1	69.2	63.3	22.2	61.7	40.6	19.3
Nuaparha	62.9	12.4	3.1	39.9	37.3	12.0	34.2	19.8	3.9
Kalahandi	71.2	6.4	2.0	62.8	56.7	30.4	62.1	47.0	21.7
Rayagarha	49.4	36.3	0.7	72.9	73.6	40.7	66.5	59.6	33.6
Nabarangapur	66.7	14.6	4.8	21.2	17.9	3.9	24.3	14.8	1.9
Koraput	66.4	21.8	1.9	61.2	54.0	28.0	44.3	31.9	9.7
Malkangiri	79.7	22.6	0.6	53.6	42.4	19.5	37.7	34.6	7.4
Total	76.3	8.0	3.3	73.6	70.3	39.1	63.6	52.1	20.6



 $\ensuremath{^{*}}$ Blank cells indicate insufficient data.




	Pre- school	Out of school	Private school	Std 1-2	2: Learning	levels	Std 3-5 : Learning levels		
District	% Children (Age 3-4) in Anganwadi or other pre-school	% Children (Age 6-14) Out of school	% Children (Age 6-14) in Private school	% Children (Std 1-2) who CAN READ letters, words or more in OWN LANGUAGE	(Std 1-2) Wno	READ letters or more in		(Std 3-5) who CAN SUBTRACT or	% Children (Std 3-5) who CAN READ sentences in ENGLISH
Pondicherry	97.6	1.2	22.3	81.0	65.5	70.5	41.1	36.0	17.0
Karaikal	92.3	0.6	16.2	56.6	70.7	66.0	54.3	57.3	30.9
Total	95.8	1.1	20.6	74.4	66.9	69.3	44.4	41.4	20.5







	Pre- school	Out of school	Private school	Std 1-2	: Learning	levels	Std 3-	5 : Learning	levels
District	% Children (Age 3-4) in Anganwadi or other pre-school	% Children (Age 6-14) Out of school	% Children (Age 6-14) in Private school	% Children (Std 1-2) who CAN READ letters, words or more in OWN LANGUAGE	% Children (Std 1-2) who CAN RECOGNIZE NUMBERS (1-9) or more		% Children (Std 3-5) who CAN READ Level 1 (Std 1) text or more in OWN LANGUAGE	% Children (Std 3-5) who CAN SUBTRACT or do more	% Children (Std 3-5) who CAN READ sentences in ENGLISH
Bhatinda	60.2	3.7	36.3	95.7	91.9	80.8	84.7	84.9	47.1
Faridkot	76.8	5.7	39.3	91.4	90.9	83.2	55.2	60.3	10.2
Fatehgarh Sahib	76.9	1.8	35.4	88.0	85.5	84.2	75.5	72.8	32.0
Firozpur	91.6	8.8	28.4	82.3	82.7	68.4	58.3	62.1	20.9
Gurdaspur	93.3	1.1	38.7	91.8	86.8	84.1	87.9	86.6	35.9
Hoshiarpur	72.1	1.0	17.4	92.8	88.7	85.4	71.6	65.1	22.8
Jalandhar	57.5	6.2	36.4	95.8	92.4	90.4	72.5	72.3	29.9
Kapurthala	54.4	2.8	38.9	80.5	78.8	68.7	52.6	47.7	28.8
Ludhiana	62.5	1.6	20.4	80.5	67.5	50.3	77.1	75.2	36.5
Mansa	53.7	3.2	38.2	90.3	88.0	77.6	72.8	68.7	36.9
Moga	77.4	4.5	34.6	92.9	91.6	87.2	81.8	74.3	48.0
Muktsar	71.4	3.9	29.2	87.3	91.6	80.9	73.4	71.6	34.7
Nawashehar	93.8	0.7	6.3	93.1	86.1	77.1	73.1	71.7	32.2
Sangrur*		0.5	32.2	98.2	96.3	88.8	91.3	91.3	45.6
SAS Nagar	77.3	1.2	35.6	95.2	94.2	93.7	71.7	70.6	43.4
Patiala	53.5	4.4	40.8	73.3	78.2	60.2	66.5	49.8	23.9
Rupnagar	80.6	0.3	40.4	92.9	88.3	84.4	81.9	86.7	33.6
Amritsar*		4.4	34.2	93.4	90.5	82.2	50.8	46.1	20.7
Tarn Taran	60.3	0.5	41.4	61.5	63.8	34.2	27.8	26.9	4.3
Total	73.2	2.9	31.8	87.2	84.5	74.3	71.4	68.9	31.1



^{*} Blank cells indicate insufficient data.

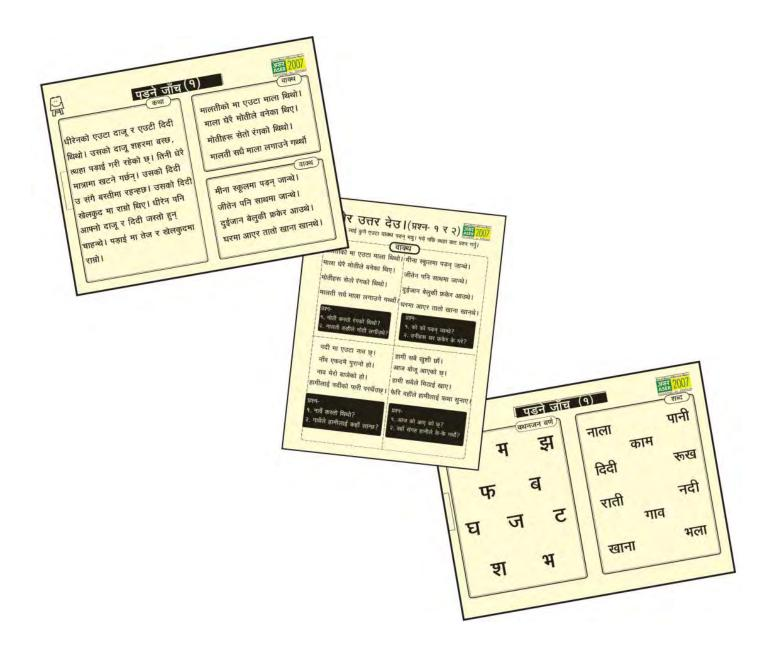




	Burn and and	Out of	Private	Stu 1-2 : Leat tilliu levels			Std 3-5 : Learning levels			
	Pre- school	school	school	Sta 1-2	z : Learning	ieveis	Sta 3-	o : Learning	ieveis	
District	% Children (Age 3-4) in Anganwadi or other pre-school	(Age 6-14) Out of school	% Children (Age 6-14) in Private school	% Children (Std 1-2) who CAN READ letters, words or more in OWN LANGUAGE	% Children (Std 1-2) who CAN RECOGNIZE NUMBERS (1-9) or more	READ letters or more in	% Children (Std 3-5) who CAN READ Level 1 (Std 1) text or more in OWN LANGUAGE	% Children (Std 3-5) who CAN SUBTRACT or do more	% Children (Std 3-5) who CAN READ sentences in ENGLISH	
Ajmer	72.5	8.2	17.5	64.2	67.8	48.9	58.4	46.6	9.0	
Alwar	66.7	5.0	36.3	71.3	74.1	52.9	66.8	65.4	23.6	
Banswara	75.0	10.5	11.0	52.0	57.1	33.7	30.6	17.4	2.3	
Baran	65.2	6.2	23.1	61.2	65.9	39.3	47.9	47.1	8.8	
Barmer	55.1	9.0	3.8	63.3	62.1	52.7	66.7	66.2	31.6	
Bharatpur	49.0	6.2	46.3	64.0	66.7	57.5	60.4	59.4	23.5	
Bhilwara	71.6	5.4	9.6	87.4	85.3	55.0	60.1	51.4	10.8	
Bikaner	53.4	14.1	26.7	60.1	58.6	32.7	57.4	41.1	7.7	
Bundi	58.5	5.4	19.7	78.2	78.1	51.8	53.2	51.5	9.2	
Chittaurgarh	81.0	5.2	12.5	67.7	64.5	33.5	51.2	42.2	6.7	
Churu	72.5	7.8	43.2	61.5	58.0	33.0	52.7	42.1	7.2	
Dausa	49.0	3.4	31.1	71.4	69.1	45.1	64.9	57.7	16.1	
Dhaulpur	56.9	5.5	28.2	68.5	73.1	48.7	51.2	49.5	12.6	
Dungarpur	62.8	9.1	10.2	79.8	81.4	46.2	48.6	38.2	4.2	
Ganganagar	48.9	6.3	32.2	87.7	88.1	69.4	76.5	80.9	14.1	
Hanumangarh	78.8	2.7	35.7	77.3	75.1	52.6	73.5	58.1	15.9	
Jaipur	45.5	2.3	38.8	71.5	75.5	51.6	67.9	64.3	15.5	
Jaisalmer	63.6	14.3	4.0	60.5	67.8	40.7	53.5	46.7	8.8	
Jalor	71.5	9.6	13.1	58.7	55.7	34.6	55.4	48.5	8.9	
Jhalawar	75.6	10.2	17.7	67.2	68.0	40.3	49.9	42.2	8.6	
Jhunjhunu	44.6	1.6	48.5	76.2	76.0	56.1	72.4	65.2	23.8	
Jodhpur	56.0	9.9	24.3	69.3	68.0	53.7	58.4	45.3	12.9	
Karauli	43.1	5.9	32.9	64.0	68.3	47.6	52.2	50.0	8.1	
Kota	40.9	3.2	47.2	68.5	71.8	47.5	50.4	45.0	11.7	
Nagaur	40.5	5.6	37.0	67.1	65.5	46.6	57.4	48.9	10.6	
Pali	62.7	7.3	19.3	63.5	70.0	38.1	50.4	43.7	8.6	
Rajasamand	87.3	3.5	8.2	82.4	82.0	67.4	63.3	45.8	5.8	
Sawai Madhopur	56.5	5.8	26.6	75.5	75.8	56.4	50.8	54.0	16.4	
Sikar	54.7	2.1	47.6	87.4	88.9	72.7	64.4	64.2	8.3	
Sirohi	62.5	11.2	13.2	63.8	64.9	37.6	44.1	41.9	10.0	
Tonk	65.0	7.0	34.6	70.1	74.7	53.9	55.7	48.8	13.4	
Udaipur	56.8	10.1	10.7	66.1	69.4	31.6	52.4	37.3	8.4	
Total	60.5	6.5	26.7	69.6	70.9	47.9	57.9	51.1	12.6	



	Pre- school	Out of school	Private school	Std 1-2	2: Learning	levels	Std 3-5 : Learning levels			
District	% Children (Age 3-4) in Anganwadi or other pre-school	% Children (Age 6-14) Out of school	% Children (Age 6-14) in Private school	% Children (Std 1-2) who CAN READ letters, words or more in OWN LANGUAGE	(Std 1-2) Who			(Std 3-5) who CAN SUBTRACT or	% Children (Std 3-5) who CAN READ sentences in ENGLISH	
Sikkim East	45.0	1.8	27.2	91.1	99.3	98.6	82.4	87.3	83.8	
Total	45.0	1.8	27.2	91.1	99.3	98.6	82.4	87.3	83.8	







	Pre- school	Out of school	Private school	Std 1-2	2: Learning	levels	Std 3-	5 : Learning	levels
District	% Children (Age 3-4) in Anganwadi or other pre-school		% Children (Age 6-14) in Private school	% Children (Std 1-2) who CAN READ letters, words or more in OWN LANGUAGE	% Children (Std 1-2) who CAN RECOGNIZE NUMBERS (1-9) or more	who CAN READ letters or more in	% Children (Std 3-5) who CAN READ Level 1 (Std 1) text or more in OWN LANGUAGE	% Children (Std 3-5) who CAN SUBTRACT or do more	% Children (Std 3-5) who CAN READ sentences in ENGLISH
Tiruvallur	93.9	1.9	13.0	56.9	59.3	59.1	46.5	32.0	10.7
Kancheepuram	97.1	1.5	21.6	62.8	70.1	55.4	53.4	37.6	17.8
Vellore	95.8	2.9	14.8	73.2	86.2	73.2	41.2	38.8	14.8
Dharmapuri	69.2	1.7	8.9	48.5	65.2	48.7	35.8	34.7	6.3
Tiruvannamalai	98.6	1.6	12.0	64.1	72.7	66.1	53.5	30.5	10.2
Viluppuram	92.1	1.0	16.6	51.5	55.4	50.8	34.7	38.5	3.9
Salem	77.0	1.8	12.8	34.2	36.7	31.7	28.1	24.3	4.5
Namakkal*		0.9	15.6	57.0	63.2	55.2	56.4	44.5	11.9
Erode	85.5	1.1	16.2	61.0	71.5	36.6	47.9	40.0	10.9
The Nilgiris	41.3	0.3	46.2	45.7	61.6	49.3	45.6	64.7	14.5
Coimbatore	85.9	0.2	14.6	70.9	75.0	61.7	50.0	42.5	10.6
Dindigul	84.6	1.6	21.4	82.8	77.6	60.0	70.4	63.0	17.3
Karur*		0.6	8.9	60.7	73.1	61.0	43.6	42.7	12.8
Tiruchirappalli	91.1	1.0	21.8	58.2	62.6	50.0	64.0	49.2	10.1
Perambalur*		1.0	16.5	53.2	67.2	47.4	47.9	31.3	8.8
Ariyalur	97.9	0.6	6.4	74.2	79.2	61.0	65.9	63.3	14.5
Cuddalore	82.6	1.0	16.7	62.6	67.1	59.0	44.9	42.0	10.8
Nagapattinam*		1.3	13.3	38.4	53.5	38.4	20.0	21.6	7.9
Thiruvarur*		1.1	11.6	46.8	53.3	43.5	46.3	35.4	10.1
Thanjavur*		0.7	21.7	67.6	77.4	61.6	60.3	54.8	17.2
Pudukkottai	82.6	0.8	9.9	48.4	54.7	35.1	52.3	41.7	9.7
Sivaganga	80.8	0.1	13.9	72.6	73.1	50.8	63.5	48.1	8.2
Madurai	86.3	2.2	27.4	73.1	74.1	62.4	57.7	53.3	10.8
Theni	85.3	0.9	24.0	73.6	78.2	60.0	59.2	47.8	6.3
Virudhnagar	93.3	1.4	20.1	76.2	74.0	60.0	80.4	71.7	22.0
Ramanathapuram*		0.7	19.8	68.6	65.7	50.3	46.0	53.4	10.8
Thoothukkudi*		0.0	10.0	44.6	49.2	36.2	23.3	26.5	6.8
Tirunelveli	94.9	0.3	7.9	66.0	74.3	59.3	58.3	52.6	8.3
Kanniyakumari*		1.0	9.1	64.8	78.7	72.9	64.3	51.1	9.4
Total	86.1	1.2	15.5	60.3	66.6	53.4	49.2	43.0	10.8







	Pre- school	Out of school	Private school	Std 1-2	: Learning	levels	Std 3-5 : Learning levels			
District	% Children (Age 3-4) in Anganwadi or other pre-school		Children	% Children (Std 1-2) who CAN READ letters, words or more in OWN LANGUAGE	(Std 1-2) who			% Children (Std 3-5) who CAN SUBTRACT or do more	% Children (Std 3-5) who CAN READ sentences in ENGLISH	
West Tripura*		2.0	14.1	68.3		65.9	65.4	55.1	18.3	
South Tripura*		12.9	4.1	91.7	89.6	72.9	56.0	53.3	20.0	
North Tripura	77.6	3.1	3.3	88.4	84.1	68.8	58.6	61.0	26.4	
Total	76.1	5.9	8.5	84.2	81.6	69.7	59.7	55.8	20.8	




ASER 2007

^{*} Blank cells indicate insufficient data.



	Pre- school	Out of school	Private school	Std 1-2 : Learning levels			Std 3-5 : Learning levels			
District	% Children (Age 3-4) in Anganwadi or other pre-school	% Children (Age 6-14) Out of school	% Children (Age 6-14) in Private school	% Children (Std 1-2) who CAN READ letters, words or more in OWN LANGUAGE	% Children (Std 1-2) who CAN RECOGNIZE NUMBERS (1-9) or more	% Children (Std 1-2) who CAN READ letters or more in ENGLISH	% Children (Std 3-5) who CAN READ Level 1 (Std 1) text or more in OWN LANGUAGE	% Children (Std 3-5) who CAN SUBTRACT or do more	% Children (Std 3-5) who CAN READ sentences in ENGLISH	
Uttarkashi	79.1	1.3	20.7	76.5	77.2	61.4	68.3	61.9	21.7	
Chamoli	87.5	0.3	8.6	84.6	87.5	74.1	72.8	71.3	40.3	
Rudraprayag	71.1	0.3	16.9	85.0	82.3	73.7	75.4	69.6	24.8	
Tehri Garhwal	66.7	0.8	20.5	75.4	68.8	45.0	75.1	63.7	15.1	
Dehradun*		2.6	33.1	74.5	75.7	63.2	67.6	56.0	39.9	
Pauri Garhwal	84.4	0.7	22.2	82.4	87.6	73.7	78.1	71.1	35.8	
Pithoragarh	89.3	1.1	18.8	78.4	75.7	56.5	77.1	67.3	35.4	
Bageshwar	64.4	1.6	21.8	89.2	87.9	75.5	79.3	69.0	52.2	
Almora	61.0	0.4	13.0	76.3	73.0	69.4	72.0	65.4	18.3	
Champawat	52.9	0.8	13.1	80.6	81.0	73.6	84.7	77.5	41.4	
Nainital*		2.1	20.5	84.0	86.8	77.4	81.7	77.9	67.7	
Udham Singh Nagar	76.7	6.8	30.4	79.2	81.2	60.9	62.3	60.2	18.0	
Haridwar	92.6	3.5	43.3	76.4	78.2	66.7	63.7	58.1	16.6	
Total	76.2	2.2	25.0	79.2	79.4	65.6	71.7	65.1	28.9	



^{*} Blank cells indicate insufficient data.





	Pre- school	Out of school	Private school	Std 1-2	2 : Learning	levels	Std 3-	5 : Learning	levels
District	% Children (Age 3-4) in Anganwadi or other pre-school		% Children (Age 6-14) in Private school	% Children (Std 1-2) who CAN READ letters, words or more in OWN LANGUAGE	% Children (Std 1-2) who CAN RECOGNIZE NUMBERS (1-9) or more	% Children (Std 1-2) who CAN READ letters or more in ENGLISH	% Children (Std 3-5) who CAN READ Level 1 (Std 1) text or more in OWN LANGUAGE	% Children (Std 3-5) who CAN SUBTRACT or do more	% Children (Std 3-5) who CAN READ sentences in ENGLISH
Saharanpur	97.0	4.7	33.0	69.1	61.7	46.0	70.7	62.1	21.2
Muzaffarnagar	61.5	8.0	40.4	67.9	66.3	59.6	45.2	45.5	15.0
Bijnor*		0.8	35.1	73.2	68.5	50.8	65.8	54.7	14.9
Moradabad	41.0	3.2	24.3	68.7	73.1	54.4	46.0	49.0	6.9
Rampur	87.2	4.2	12.2	51.2	54.6	36.0	28.9	21.6	4.4
Jyotiba Phule Nagar	67.1	6.5	42.5	88.6	88.9	86.0	75.2	65.3	41.1
Meerut	42.7	1.8	39.1	85.1	86.9	78.0	78.8	61.2	25.7
Baghpat*		1.9	44.9	69.4	64.8	64.2	66.7	69.3	34.0
Ghaziabad	82.8	3.2	42.5	73.2	72.3	63.7	73.9	59.8	28.0
Gautam Buddha Nagar	56.3	2.8	42.6	68.0	70.2	55.0	69.9	56.9	26.5
Bulandshahar	61.5	4.8	28.7	77.5	80.8	66.1	66.0	47.9	12.6
Aligarh Hathras	67.9 51.9	2.0 3.9	32.2 18.8	71.6 56.4	72.2 53.8	50.1 31.2	47.6 50.3	42.6 46.7	11.4 14.7
Mathura	81.2	3.8	43.5	69.0	65.7	54.7	55.3	48.6	14.7
Agra	57.5	4.0	43.7	70.3	78.6	52.9	49.0	43.6	10.3
Firozabad	94.3	0.9	26.8	53.4	50.5	40.7	53.7	37.8	12.4
Etah	98.4	0.3	19.0	71.2	69.4	44.1	44.5	46.3	3.1
Mainpuri	85.5	0.6	31.0	64.5	67.7	42.5	61.7	57.9	32.3
Budaun	53.1	12.1	16.2	78.7	74.4	57.0	41.4	45.3	4.8
Bareilly	53.9	9.6	26.4	75.7	78.5	48.9	54.6	48.0	11.4
Pilibhit	95.6	7.0	28.5	67.3	71.8	48.3	43.2	30.5	12.9
Shahjahanpur	3.5	4.6	13.7	52.5	49.4	30.9	37.7	30.4	5.1
Lakhimpur Kheri	61.5	6.3	24.6	45.5	51.8	23.8	40.1	27.9	4.5
Sitapur	68.1	9.7	24.0	59.1	60.4	42.9	39.2	27.6	4.4
Hardoi	66.2	3.7	23.6	66.0	65.7	49.8	40.6	36.7	7.6
Unnao	70.8	4.7	27.0	74.2	75.3	53.8	39.4	31.0	5.3
Lucknow	44.6	7.2	31.3	71.8	73.6	47.9	54.5	39.2	10.9
Rae Bareli	78.3	3.9	29.0	57.3	56.1	29.3	36.1	26.0	5.2
Farrukhabad	56.7	4.4	21.5	65.4	65.7	50.3	43.7	43.5	5.4
Kannauj	90.5	1.7	12.8	72.4	74.9	65.2	53.9	49.5	6.4
Etawah	86.6	1.7	15.1	61.5	65.1	57.3	64.5	59.2	6.1
Auraiya	87.3	2.0	8.7	61.5	61.2	55.2	60.3	65.9	7.2
Kanpur Dehat	85.8	0.8	27.8	62.5	57.9	43.0	27.7	22.6	4.4
Jalaun	72.0	2.2	18.9	71.0	61.9	42.3	45.1	44.9	10.5
Jhansi	73.4	2.0	15.6	75.8	69.1	44.9	50.0	51.2	7.0
Lalitpur	93.5	1.4	8.1	70.0	70.2	44.9	45.1	44.5	5.1
Hamirpur	65.3	4.1	20.0	70.7	68.3	44.4	63.2	62.7	17.1
Mahoba	64.7	2.4	20.6	73.9	74.2	40.0	50.4	42.8	5.0
Banda	55.5 74.1	4.4	14.9 19.7	64.4 55.5	60.4	26.6 26.3	50.6	46.3 22.9	3.5
Chitrakoot Fatehpur	74.1 98.7	3.7 3.2	31.0	55.5 87.4	47.3 78.7	47.1	30.1 53.7	53.5	5.8 16.9
i atempui	90.7	3.2	31.0	07.4	/0./	47.1	55.7	33.3	10.9



	Pre- school	Out of school	Private school	Std 1-2	2: Learning	levels	Std 3-	5 : Learning	levels
District	% Children (Age 3-4) in Anganwadi or other pre-school	% Children (Age 6-14) Out of school	% Children (Age 6-14) in Private school	% Children (Std 1-2) who CAN READ letters, words or more in OWN LANGUAGE	% Children (Std 1-2) who CAN RECOGNIZE NUMBERS (1-9) or more	% Children (Std 1-2) who CAN READ letters or more in ENGLISH	% Children (Std 3-5) who CAN READ Level 1 (Std 1) text or more in OWN LANGUAGE	% Children (Std 3-5) who CAN SUBTRACT or do more	% Children (Std 3-5) who CAN READ sentences in ENGLISH
Pratapgarh	58.9	4.1	35.7	66.1	61.2	30.6	41.2	24.7	3.9
Kaushambi	42.6	5.8	30.7	69.6	69.7	52.3	55.9	42.4	14.2
Allahabad	59.6	3.4	38.2	72.0	65.5	43.7	54.8	38.6	14.0
Barabanki	75.1	10.3	26.6	74.8	83.1	37.3	48.8	30.2	12.1
Faizabad	45.9	2.0	38.1	76.1	75.5	63.3	62.2	55.2	7.5
Ambedkar Nagar	72.7	1.3	32.9	55.3	57.6	28.0	54.8	46.0	4.3
Sultanpur	38.1	2.7	36.4	68.2	67.3	36.1	49.8	34.3	5.2
Bahraich	97.9	1.9	12.9	73.9	67.8	48.2	60.9	55.7	16.1
Shrawasti	86.7	3.3	4.8	83.2	84.5	37.9	80.3	75.1	19.1
Balrampur	81.0	3.7	19.6	72.3	65.8	39.6	62.2	55.6	19.3
Gonda	63.5	5.6	21.0	60.1	58.3	19.8	40.4	32.7	4.8
Siddharth Nagar	43.1	6.2	20.8	66.2	58.3	38.4	53.9	33.1	8.9
Basti	78.6	2.5	29.3	64.6	62.3	43.1	42.5	36.4	13.2
Sant Kabir Nagar	50.0	1.7	33.4	77.6	71.2	40.0	52.0	44.0	11.2
Mahrajganj	40.9	6.8	29.2	63.1	56.0	33.5	55.9	39.8	14.9
Gorakhpur	38.1	2.1	44.3	69.2	68.7	50.0	47.9	36.2	11.9
Kushinagar	89.4	2.1	26.2	77.8	64.2	38.5	67.2	51.5	3.3
Deoria	58.1	1.4	50.6	47.6	48.0	35.1	42.0	27.5	9.6
Azamgarh	66.1	2.6	29.6	45.2	53.0	33.3	48.4	26.1	5.4
Mau	75.2	0.6	37.9	71.4	67.6	52.8	68.6	57.6	21.2
Ballia	45.7	3.2	36.5	73.5	76.1	59.4	59.8	43.9	16.6
Jaunpur	40.7	2.7	35.1	61.2	59.3	33.4	52.9	34.0	10.4
Ghazipur	84.1	1.5	46.1	75.4	71.1	56.3	62.4	53.8	20.3
Chandauli	44.6	5.1	28.5	61.5	54.7	32.5	55.0	40.8	12.6
Varanasi	73.9	3.6	29.9	83.3	78.2	49.3	72.1	55.7	15.9
Sant Ravidas Nagar	55.4	1.5	29.4	80.2	66.3	47.1	51.9	40.9	12.1
Mirzapur	74.7	1.9	18.7	72.6	70.2	52.7	48.3	41.4	8.3
Sonbhadra	54.1	7.8	24.7	71.0	59.7	39.7	54.4	30.3	7.8
Total	65.6	3.9	29.1	67.2	65.7	44.3	52.2	42.8	11.1

114 ASER 2007





	Pre- school	Out of school	Private school	Std 1-2	2: Learning	levels	Std 3-	5 : Learning	levels
District	% Children (Age 3-4) in Anganwadi or other pre-school		% Children (Age 6-14) in Private school	% Children (Std 1-2) who CAN READ letters, words or more in OWN LANGUAGE	% Children (Std 1-2) who CAN RECOGNIZE NUMBERS (1-9) or more	READ letters or more in		% Children (Std 3-5) who CAN SUBTRACT or do more	% Children (Std 3-5) who CAN READ sentences in ENGLISH
Darjeeling	65.6	2.7	27.4	81.1	86.7	83.3	65.9	69.9	53.9
Jalpaiguri	86.7	2.5	10.2	64.5	80.6	54.9	57.5	66.6	18.8
Cooch Behar	75.4	1.7	14.4	86.5	87.7	60.4	62.1	60.2	8.9
Uttar Dinajpur	88.5	5.6	4.2	87.7	86.2	57.3	74.9	76.8	25.2
Dakshin Dinajpur	95.7	2.8	1.9	72.1	73.8	45.2	55.7	52.5	4.7
Malda	79.6	4.9	6.1	70.8	70.0	47.0	74.8	75.5	9.4
Murshidabad	83.9	4.3	4.7	88.5	91.6	51.8	46.7	54.3	11.7
Birbhum	89.7	9.5	1.6	90.5	89.0	67.0	71.3	65.5	13.5
Bardhaman	85.9	2.2	0.5	93.6	95.6	52.5	88.9	91.6	31.1
Nadia	76.4	4.7	1.2	90.2	92.5	60.1	75.0	61.4	14.2
North 24 Parganas	83.3	8.4	4.9	85.9	88.9	65.8	54.0	46.3	10.0
Hugli	100.0	1.9	1.2	98.9	97.4	66.3	91.4	89.7	26.6
Bankura	90.3	6.1	1.6	90.0	88.5	57.4	70.1	65.6	13.9
Puruliya	86.9	15.6	1.3	68.0	65.7	34.6	56.9	60.6	6.0
Medinipur	97.2	4.4	2.3	100.0	99.0	75.5	98.6	97.9	38.5
Howrah	98.1	2.4	1.1	100.0	97.4	67.5	92.9	91.2	44.1
South 24 Parganas	68.3	4.8	7.2	91.1	93.7	62.0	74.7	67.6	10.0
Total	85.0	4.8	4.3	87.9	89.1	59.8	76.9	75.8	22.3

